



Major Projects and Finance Committee

MEETING HELD ON

MONDAY 17 JUNE 2024

Acknowledgement of Traditional Custodians

The City of Joondalup acknowledges the traditional custodians of the land, the Whadjuk people of the Noongar nation, and recognises the culture of the Noongar people and the unique contribution they make to the Joondalup region and Australia. The City of Joondalup pays its respects to their Elders past and present and extends that respect to all Aboriginal and Torres Strait Islander peoples.

This document is available in alternate formats upon request

joondalup.wa.gov.au

TABLE OF CONTENTS

1	DECLARATION OF OPENING	3
2	DECLARATIONS OF FINANCIAL INTEREST / PROXIMITY INTEREST / INTEREST THAT MAY AFFECT IMPARTIALITY	
3	APOLOGIES AND LEAVE OF ABSENCE	3
4	CONFIRMATION OF MINUTES	4
5	ANNOUNCEMENTS BY PRESIDING MEMBER WITHOUT DISCUSSION	4
6	IDENTIFICATION OF MATTERS FOR WHICH THE MEETING MAY BE CLOSED TO THE PUBLIC	
7	PETITIONS AND DEPUTATIONS	4
8	REPORTS	4
	8.1 2023-24 CAPITAL WORKS PROGRAM UPDATE (WARD - ALL)	4
9	URGENT BUSINESS	9
10	MOTIONS OF WHICH PREVIOUS NOTICE HAS BEEN GIVEN	9
11	REQUESTS FOR REPORTS FOR FUTURE CONSIDERATION	9
12	CLOSURE	9

Note:

Clause 15.10 of the City's *Meeting Procedures Local Law 2013* states:

This local law applies generally to committee meetings except for clause 7.1 in respect of members seating and clause 7.8 in respect of limitation on members speaking.

CITY OF JOONDALUP

MINUTES OF THE MAJOR PROJECTS AND FINANCE COMMITTEE MEETING HELD IN CONFERENCE ROOM 1, JOONDALUP CIVIC CENTRE, BOAS AVENUE, JOONDALUP ON MONDAY 17 JUNE 2024.

ATTENDANCE

Committee Members:

Cr Phillip Vinciullo	Deputy Presiding Member	
Cr Rohan O'Neill Cr Daniel Kingston	deputising for Cr Nige Jones	arrived at 6.35pm
Cr Lewis Hutton	deputising for Cr Adrian Hill	arrived at 6.12pm

Officers:

Mr Nico Claassen Mr Mat Humfrey Mrs Kylie Bergmann Director Infrastructure Services Director Corporate Services Manager Governance

1 DECLARATION OF OPENING

There being no quorum, in accordance with Regulation 8(b) of the *Local Government (Administration) Regulations 1996*, the meeting was ADJOURNED by the Deputy Presiding Member at 6.30pm until 6.37pm with the following Committee Members being present at that time:

Cr Phillip Vinciullo Cr Rohan O'Neill Cr Lewis Hutton.

RESUMPTION OF MEETING

The Deputy Presiding Member declared the meeting open at 6.37pm on Monday 17 June 2024, with the following Committee Members being present:

Cr Phillip Vinciullo Cr Rohan O'Neill Cr Lewis Hutton Cr Daniel Kingston

2 DECLARATIONS OF FINANCIAL INTEREST / PROXIMITY INTEREST / INTEREST THAT MAY AFFECT IMPARTIALITY

Nil.

3 APOLOGIES AND LEAVE OF ABSENCE

3.1 LEAVE OF ABSENCE PREVIOUSLY APPROVED

Cr Nige Jones	2 June to 18 June 2023 inclusive.
Cr John Raftis	17 June to 25 June inclusive.
Cr Russ Fishwick, JP	17 June to 28 June 2024 inclusive.
Cr Adrian Hill	28 June to 15 July 2024 inclusive.
Cr John Raftis	1 July to 5 July 2024 inclusive.
Cr Lewis Hutton	15 to 25 August 2024 inclusive.
Mayor Albert Jacob, JP	12 September to 2 October 2024 inclusive.

3.2 APOLOGIES

Mayor Albert Jacob, JP. Cr Adrian Hill.

4 CONFIRMATION OF MINUTES

MOVED Cr Vinciullo, SECONDED Cr O'Neill that the Minutes of the Major Projects and Finance Committee held on 6 May 2024 be CONFIRMED as a true and correct record.

The Motion was Put and

CARRIED (4/0)

In favour of the Motion: Cr Vinciullo, Cr Hutton, Cr Kingston and Cr O'Neill. Against the Motion: Nil.

5 ANNOUNCEMENTS BY PRESIDING MEMBER WITHOUT DISCUSSION

Nil.

6 IDENTIFICATION OF MATTERS FOR WHICH THE MEETING MAY BE CLOSED TO THE PUBLIC

In accordance with Clause 5.2 of the City's *Meeting Procedures Local Law 2013*, this meeting is not open to the public.

7 PETITIONS AND DEPUTATIONS

Nil.

8 **REPORTS**

8.1 2023-24 CAPITAL WORKS PROGRAM UPDATE (WARD - ALL)

WARD	All
RESPONSIBLE DIRECTOR	Mr Nico Claassen Director Infrastructure Services
FILE NUMBER	107023, 101515
AUTHORITY / DISCRETION	Information – includes items provided to Council for information purposes only that do not require a decision of Council (that is for 'noting').

PURPOSE

For the Major Projects and Finance Committee to note the update on the 2023 - 24 Capital Works Program and the project status reports for identified capital works projects.

EXECUTIVE SUMMARY

The Capital Works Project Report for the 2023-24 program as at 31 May 2024 is attached (Attachment 1 refers).

At its meeting held on 14 August 2023 (Item 8.7 refers), the Major Projects and Finance Committee determined which capital works projects had been identified for additional milestone reporting.

It is therefore recommended that the Major Projects and Finance Committee NOTES:

- 1 the report of the Capital Works Projects for 2023-24 as at 31 May 2024 forming Attachment 1 to this Report;
- 2 the Capital Project Status Reports for 2023-24 as at 31 May 2024 forming Attachment 2 to this Report.

BACKGROUND

At its meeting held on 6 November 2023 (JSC03-11/23 refers), Council resolved, in part as follows:

"That Council:

- 1 BY AN ABSOLUTE MAJORITY ESTABLISHES a Major Projects and Finance Committee, with the role being to:
 - 1.1 oversee the progress of the City's annual capital works program and review of the City's Five-Year Capital Works Program;
 - 1.2 make recommendations to Council on modifications of capital works projects and major strategic capital projects;"

At its meeting held on 27 June 2023 (CJ106-06/23 refers), Council adopted the 2023 - 24 Capital Works Program as part of its 2023-24 Budget, along with the City's Corporate Business Plan 2023 - 2027 (CJ093-06/22 refers).

At its meeting held on 14 August 2023, the Major Projects and Finance Committee considered the projects that had been listed in the *2023 – 24 Capital Works Program* and identified the following projects for milestone reporting:

Project Code	Project Description
FPN2299	Hillarys Cycle Network Expansion
RDC2027	Joondalup Drive/Hodges Drive Intersection Upgrade
BCW2676	Joondalup Administration Roof Balustrades
BCW2620	Civic Centre Slab Waterproofing
SBS2096	Hepburn/Karuah Intersection Upgrade
PDP2362	Warwick North Cluster Parks Revitalisation
MPP2076	Sorrento SLSC Redevelopment
MPP2081	Percy Doyle Outdoor Youth Facilities
SBS2093	Ocean Reef/Gwendoline Intersection Upgrade
SBS2095	Hepburn/Amalfi Roundabout Improvements

The following multi-year projects that had milestone reporting during the 2022-23 financial year and were not yet completed would also be included for milestone reporting:

Project Code	Project Description	
BCW2595	Christchurch Park Changeroom Refurbishment	
BCW2625	Ocean Reef Park Toilets and Changerooms	
BCW2640	Percy Doyle Football/Teeball Clubrooms	
BCW2669	Greenwood Scout Hall Refurbishment	
MPP2077	Café/Kiosk/Restaurant Burns Beach	
MPP2080	Burns Beach Coastal Node Redevelopment	
PDP2355	Padbury N/E Cluster Pk Revitalise	
RDC2030	Moolanda Boulevard Pedestrian Footbridge	

Additionally, the following projects listed in the Corporate Business Plan for the 2023-24 financial year have also been included in the milestone reporting:

- BCW2596 Prince Regent Park Facility Refurbishment.
- FNM2103 Coastal and Estuarine Mitigation Program.
- RDC2029 Joondalup Drive/Lakeside Drive (north) Roundabout.
- RDC2031 Hepburn Avenue Lilburne / Walter Padbury Intersections.
- RDC2032 Eddystone Avenue Joondalup Drive to Honeybush Drive Upgrade.
- SBS2097 Hepburn Avenue/Moolanda Boulevard Roundabout Construction.

DETAILS

The Capital Works Project Report for the 2023-24 program as at 31 May 2024 is attached (Attachment 1 refers).

A summary of the projects and their current status is detailed in the Capital Project Status 2023-24 as at 31 May 2024 forming Attachment 2 to this Report.

Issues and options considered.

Not applicable.

Legislation / Strategic Community Plan / Policy implications

Legislation Section 5.17 and 6.8 of the *Local Government Act* 1995.

A committee cannot make decisions, on behalf of the Council, that require an absolute majority decision (section 5.17 of the *Local Government Act 1995*), in which case, and in accordance with Section 6.8 of the *Local Government Act 1995*, includes approving expenditure not included in the City's Annual Budget. The Major Projects and Finance Committee may only recommend to Council to approve or modify capital works projects.

10-Year Strategic Community Plan

Key theme 5. Leadership.

Outcome 5-4 Accountable and financially sustainable - you are provided with a range of City services which are delivered in a financially responsible manner.

Policy Not applicable.

Risk management considerations

Not applicable.

Financial / budget implications

Not applicable.

Regional significance

Not applicable.

Sustainability implications

Not applicable.

Consultation

Not applicable.

COMMENT

The attached reports provide an update on the activities undertaken.

VOTING REQUIREMENTS

Simple Majority.

OFFICER'S RECOMMENDATION MOVED Cr Vinciullo, SECONDED Cr O'Neill that the Major Projects and Finance Committee NOTES:

- 1 the report on the Capital Works Projects for 2023-24 as at 31 May 2024 forming Attachment 1 to this Report;
- 2 the Capital Project Status Report 2023-24 as at 31 May 2024 forming Attachment 2 to this Report.

The Motion was Put and

CARRIED (4/0)

In favour of the Motion: Cr Vinciullo, Cr Hutton, Cr Kingston and Cr O'Neill. Against the Motion: Nil.

ATTACHMENTS

- 1. Capital Works Project Report 2023-24 [8.1.1 10 pages]
- 2. Capital Project Status Report 2023-24 [8.1.2 28 pages]

9 URGENT BUSINESS

Nil.

10 MOTIONS OF WHICH PREVIOUS NOTICE HAS BEEN GIVEN

Nil.

11 REQUESTS FOR REPORTS FOR FUTURE CONSIDERATION

Nil.

12 CLOSURE

There being no further business, the Deputy Presiding Member declared the meeting closed at 6.46pm the following Committee Members being present at that time:

CR PHILLIP VINCIULLO CR ROHAN O'NEILL CR DANIEL KINGSTON CR LEWIS HUTTON

17 JUNE 2024 - MAJOR PROJECTS AND FINANCE COMMITTEE - MINUTES ONLY ATTACHMENTS

8.1 2023-24 CAPITAL WORKS PROGRAM UPDATE (WARD - ALL)	2
8.1.1 CAPITAL WORKS PROJECT REPORT 2023-24	2
8.1.2 CAPITAL PROJECT STATUS REPORT 2023-241	2

Major Projects & Finance Committee - Capital Works Report - Financial Year 2023/2024

Budget YTD for Period 11 - Project Status to 10-Jun-2024 - 13:23:50

Version Control : 10-Jun-2024 - 13:23:50

Trim Reference : 56593

PDP Parks Development Program

Project Code Project Description	Revised Budget Amount FY	Revised Budget Amount YTD	Project Actuals	PO Commitments as at 18 June 2024	Proposed Construction Date	Proposed Construction Completion Date	% Construction Complete	Project Status	Comment	Completion Date	Project Stage
PDP2252 Tree Planting Program	271,827	155,764	112,519	224,282	1/04/2014	30/06/2024	67		Multi-Year Project		Works in Progress
PDP2271 Irrigation Infrastructure Renewals	50,000	50,000	95,581	43,335	1/07/2023	30/06/2024	88				Works in Progress
PDP2322 McCubbin Pk Irrigation Renewals	14,054	14,054	14,054	0	15/08/2022	31/05/2023	100		MULT 3/3 Actual Cor	30/06/2023	Works Completed
PDP2343 Ocean Gate Bore Renewal	7,667	7,667	7,807	0	1/11/2021	15/05/2023	100		Actual Completion	30/06/2023	Works Completed
PDP2348 Barridale Park Irrigation Renewal	275,000	96,518	157,506	54,475	1/03/2024	30/06/2024	100		MULT 2/2 Actual Cor	4/06/2024	Works Completed
PDP2350 Sorrento Bowling Synthetic Turf	397,300	301,048	301,048	0	1/09/2023	31/01/2024	100		MULT 2/2 Actual Cor	23/01/2024	Works Completed
PDP2351 Clifford Coleman Amenity Upgrades	2,175	2,175	2,175	0	7/02/2023	31/05/2023	100		MULT 2/2 Actual Cor	30/06/2023	Works Completed
PDP2355 Padbury N/E Cluster Pk Revitalise	375,886	319,819	320,041	0	1/09/2022	31/12/2023	100		Actual Completion	7/12/2023	Works Completed
PDP2357 Quarry Ramble Park Cabinet Renewal	28,000	22,996	22,996	0	16/07/2023	31/10/2023	100		Actual Completion	31/12/2023	Works Completed
PDP2358 Beaumaris Park Cabinet Renewal	30,001	25,043	25,042	0	16/07/2023	31/10/2023	100		Actual Completion	5/12/2023	Works Completed
PDP2360 Cliff Park Landscaping Improvements	249,900	101,020	7,002	23,274	4/03/2024	31/10/2024	0		MULT 1/2		Design Phase
PDP2362 Warwick NORTH Cluster Pk Revitalisation	750,000	500,000	444,158	228,859	4/03/2024	31/05/2024	97		MULT 2/2 Expected (31/10/2024	Works in Progress
PDP2363 Greenwood N/E Cluster Pk Revital DESIGN	11,227	0	0	0			0		MULT 2/3		Design Phase
PDP2364 Whitfords West Pk Amenity Improvement	78,371	5,392	10,425	232,966	15/06/2024	30/09/2024	0		MULT 2/3		Works Programed
PDP2367 Warwick BC Pump Stn Upgrade DESIGN	20,000	20,000	21,290	120			0		MULT 1/2		Design Phase
PDP2371 Chichester Park Skate & Play DESIGN	128,052	35,617	40,840	31,355			0		MULT 1/3		Design Phase
PDP2372 Iluka Bowling Green & Lighting Upgrades	468,933	327,607	163,359	195,512	1/07/2023	30/06/2024	40				Works in Progress
Program Totals	s: 3,158,393	1,984,720	1,745,842	1,034,177							

FNM Foreshore & Natural Areas Management Program

Project Code Project Description	Revised Budget Amount FY	Revised Budget Amount YTD	Project Actuals	PO Commitments as at 18 June 2024	Construction Data	Proposed Construction Completion Date	% Construction Complete	Project Status	Comment	Completion Date	Project Stage
FNM2051 Coastal Fencing Program	120,000	88,943	89,040	37,052	15/09/2023	3/05/2024	67	•	Expected Completior	28/06/2024	Works in Progress
FNM2058 Conservation Reserves Signage	20,000	0	6,736	0	20/03/2024	30/06/2024	100)	Actual Completion	6/06/2024	Works Completed
FNM2059 Bushland Reserve Fencing Program	175,000	175,000	104,677	49,331	14/09/2023	29/03/2024	83	8	Expected Completior	28/06/2024	Works in Progress
FNM2076 Natural Areas Asset Improvement Program	30,000	0	32,186	16,408	10/04/2024	30/06/2024	50)			Works in Progress
FNM2085 Craigie OS Bushland Path Renewals	35,000	5,697	5,697	24,996	1/03/2023	30/06/2024	85	5	Expected Completion	30/09/2024	Works in Progress
FNM2095 Mullaloo North Beach Connection	200,000	100,000	84,439	137,616	15/03/2024	30/06/2024	C)	MULT 2/2 Expected (31/08/2024	Works Programed
FNM2100 Sorrento Beach Dune Improvements	100,000	186	1,215	0	1/05/2024	30/06/2024	C)	MULT 1/2		Quotation Phase
FNM2103 Coastal and Estuarine Mitigation Program	131,000	93,423	69,321	2,807	1/09/2025	31/05/2026	C		MULT 1/3		Concept Design
Program Totals:	811,000	463,249	393,312	268,210							

PAGE 3

ATTACHMENT

8.1.1

PEP Parks Equipment Program

Project Code	Project Description	Revised Budget Amount FY	Revised Budget Amount YTD	Project Actuals	PO Commitments as at 18 June 2024	Proposed Construction Date	Proposed Construction Completion Date	% Construction Complete	Project Status Comment	Completion Date	Project Stage
PEP2075	Parks Asset Replacement / Renewal	365,000	288,099	267,981	32,664	1/07/2023	30/06/2024	87			Works in Progress
PEP2517	Tennis Court Resurfacing Program	60,000	60,000	61,976	0	1/01/2024	30/06/2024	100	Actual Completion	18/04/2024	Works Completed
PEP2619	Bollard And Fencing Renewal Program	116,000	100,526	114,836	0	1/08/2023	30/06/2024	100	Actual Completion	29/04/2024	Works Completed
PEP2626	Naturaliste Park Playspace Renewal	169,644	104,644	100,452	55,534	15/01/2024	30/06/2024	50	MULT 2/2 Expected (30/09/2024	Works in Progress
PEP2629	Cricket Infrastructure Renewal City Wide	104,228	90,671	98,458	0	1/09/2023	30/06/2024	100	Actual Completion	29/09/2023	Works Completed
PEP2638	Park Seating Renewal City Wide	40,000	40,000	26,997	10,370	18/10/2022	31/05/2024	80	Expected Completion	14/06/2024	Works in Progress
PEP2644	Park Vehicle Entry Renewal City Wide	30,000	26,701	26,702	0	1/07/2023	29/02/2024	100	Actual Completion	8/12/2023	Works Completed
PEP2707	Whitfords Nodes Pk Health & Wellbeing Hu	93,497	93,497	95,142	0	1/07/2022	31/07/2023	100	Actual Completion	14/07/2023	Works Completed
PEP2708	Annato Park Playspace Renewal - Design	8,000	5,500	2,579	0			0	MULT 1/2		Design Phase
PEP2761	Balanus Park Playspace Renewal - Design	8,000	5,500	7,201	0			0	MULT 1/2		Design Phase
PEP2762	Oleaster Park Playspace Renewal	103,955	98,143	98,143	0	9/10/2023	15/12/2023	100	MULT 2/2 Actual Cor	5/10/2023	Works Completed
PEP2763	Kanangra Park Playspace Renewal	149,383	149,383	138,396	0	19/02/2024	30/04/2024	100	MULT 2/2 Actual Cor	18/04/2024	Works Completed
PEP2766	Emerald Park Playspace Renewal - Design	8,000	6,583	6,583	0			0	MULT 1/2		Design Phase
PEP2776	Shade Sail Program	35,000	34,767	34,766	0	14/11/2022	30/06/2024	100	Actual Completion	20/12/2023	Works Completed
PEP2787	Basketball Pad Replacement Program	97,675	52,888	81,986	0	1/07/2023	30/06/2024	100	Actual Completion	18/04/2024	Works Completed
PEP2796	Gerda Park Playspace Renewal	94,294	88,128	88,128	0	15/01/2024	30/03/2024	100	MULT 2/2 Actual Cor	30/09/2023	Works Completed
PEP2805	Legana Park Playspace Renewal	156,150	156,150	139,991	12,183	12/02/2024	30/04/2024	100	MULT 2/2 Actual Cor	31/05/2024	Works Completed
PEP2806	Glenbank Park Playspace Renewal	103,426	103,426	109,996	0	15/01/2024	30/03/2024	100	MULT 2/2 Actual Cor	15/02/2024	Works Completed
PEP2814	Poseidon Park Playspace Renewal	151,640	138,046	138,046	0	23/10/2023	30/12/2023	100	MULT 2/2 Actual Cor	11/12/2023	Works Completed
PEP2815	Baltusrol Park Playspace Renewal	150,079	100,053	7,167	147,171	15/01/2024	30/06/2024	80	MULT 2/2		Works in Progress
PEP2844	Brisbane Park Playspace Renewal - Design	10,000	6,000	557	935			0	MULT 1/3		Investigation Phase
PEP2845	Gleddon Park Playspace Renewal - Design	8,000	6,854	7,476	0			0	MULT 1/2		Design Phase
PEP2848	Water Tower Park Playspace Renewal	157,250	104,833	0	0			0	MULT 2/3		Design Phase
PEP2849	Barridale Park Playspace Renewal	156,150	80,084	7,543	132,706	1/04/2024	31/05/2024	100	MULT 2/2 Actual Cor	31/05/2024	Works Completed
PEP2850	Bridgewater Park Playspace Renewal	115,250	61,638	102,062	0	4/03/2024	3/05/2024	100	MULT 2/2 Actual Cor	21/03/2024	Works Completed
PEP2851	Admiral Park Playspace Renewal	118,085	108,228	108,227	0	23/10/2023	30/12/2023	100	MULT 2/2 Actual Cor	11/12/2023	Works Completed
PEP2852	Hillarys Park Playspace Renewal	116,593	109,299	109,299	0	9/10/2023	15/12/2023	100	MULT 2/2 Actual Cor	11/12/2023	Works Completed
PEP2853	BMX Track Upgrades	252,639	169,136	100,910	62,804	1/04/2024	30/06/2024	70			Works in Progress
PEP2855	Nanika Park Playspace Installation	149,101	99,885	2,817	0			0	MULT 2/3		Design Phase
PEP2861	Windermere Pk cricket nets & Lighting	35,000	17,500	23,826	0	1/04/2024	28/06/2024	100	Actual Completion	9/04/2024	Works Completed
PEP2866	Mawson Pk West Playspace Renewal- Design	15,000	10,291	8,319	0			0	MULT 1/2		Design Phase
PEP2867	James Cook Pk Playspace Renewal - Design	7,000	6,446	4,008	0			0	MULT 1/2		Design Phase
PEP2870	MacNaughton Pk Playspace Renewal- Design	8,000	4,600	5,890	0			0	MULT 1/2		Design Phase
PEP2873	Clare Park Playspace Renewal - Design	8,000	4,288	2,591	0			0	MULT 1/2		Design Phase
PEP2874	Trappers Park Playspace Renewal - Design	8,000	8,000	8,024	1,872			0	MULT 1/2		Design Phase
PEP2885	Kingsley Clubroom Playspace Renewal	10,000	7,500	6,907	0			0	MULT 1/2		Concept Design
PEP2891	Gibson Park Youth Wheels Facility	15,500	9,000	11,851	0			0	MULT 1/2		Tender Phase
PEP2892	Whitfords West Pump and Jump	15,500	9,000	8,484	0			0	MULT 1/3		Tender Phase
PEP2893	Lysander Park Youth Wheels Facility	10,500	5,000	11,131	0			0	MULT 1/2		Tender Phase

PEP Parks Equipment Program

Pro	ject Code Project Description	Revised Budget Amount FY	Revised Budget Amount YTD	Project Actuals	PO Commitments as at 18 June 2024	s Proposed Construction Date	Proposed Construction Completion Date	% Construction Complete	Project Status Comment	Completion Date	e Project Stage
PE	P2894 Charonia Park Mountain Bike Node	10,500	5,000	7,038	0)			0 Multi-Year Project		Works Phased
	Program Totals:	3,270,039	2,575,287	2,182,483	456,239)					

SSE Streetscape Enhancement Program

Project Code Project Description	Revised Budget Amount FY	Revised Budget Amount YTD	Project Actuals	PO Commitments as at 18 June 2024	Proposed Construction Date	Proposed Construction Completion Date	% Construction Complete	Project Status	Comment	Completion Date	Project Stage
SSE2056 City Centre Streetscape Renewal Program	50,000	39,917	13,075	0	1/07/2019	30/06/2025	50		Multi-Year Project		Works in Progress
SSE2057 Leafy City Program	638,934	583,000	550,322	126,086	1/07/2022	30/06/2024	83				Works in Progress
SSE2059 Joondalup Drive Streetscape Upgrades	680,378	611,788	19,741	264,940	1/04/2024	30/06/2024	70				Works in Progress
SSE2061 Whitfords- Marmion/Belrose Median DESIGN	10,000	8,782	5,340	0					MULT 1/2		Design Phase
Program Totals:	1,379,312	1,243,487	588,478	391,026							

LTM Local Traffic Management Program

Project Code Project Description	Revised Budget Amount FY	Revised Budget Amount YTD	Project Actuals	PO Commitments as at 18 June 2024	Proposed Construction Date	Proposed Construction Completion Date	% Construction Complete	Project Status	Comment	Completion Date	Project Stage
LTM2003 Bus Shelter / Stops Program	88,000	54,000	72,940	0	1/07/2023	30/06/2024	100		Actual Completion	30/04/2024	Works Completed
LTM2132 Minor Road Safety Improvements	24,000	19,686	19,686	0	1/07/2023	30/06/2024	100		Actual Completion	26/04/2024	Works Completed
LTM2166 Gwendoline Drive Median Upgrade	235,915	207	207	0	1/04/2025	30/06/2025	C		Multi-Year Project		Quotation Phase
LTM2185 Castlecrag/Henderson Intersection Upgrad	42,318	42,318	42,318	0	15/05/2023	31/07/2023	100		Actual Completion	31/07/2023	Works Completed
LTM2191 Camberwarra Dr/School Crossing Upgrade	114,838	114,838	114,915	0	11/01/2024	29/02/2024	100		Actual Completion	10/11/2023	Works Completed
LTM2195 Cowper/Parker Intersection Upgrade	150,344	150,344	150,344	0	1/08/2023	31/10/2023	100		Actual Completion	1/09/2023	Works Completed
LTM2201 Trappers Drive Intersections Upgrades	4,020	4,020	4,020	0	11/04/2023	16/06/2023	100		LRCI-P3 Actual Com	3/02/2023	Works Completed
LTM2207 Woodvale Drive LTM Scheme DESIGN	20,000	6,777	9,112	0	1/08/2025	31/10/2025	C		MULT 1/3		Design Phase
LTM2208 Kinross Primary School Crossing Improv.	30,000	4,679	4,679	0	2/04/2024	30/06/2024	C		Expected Completior	31/08/2024	Works Phased
LTM2209 Readshaw Road LTM Scheme DESIGN	777	777	846	0	20/12/2024	31/01/2025	100		MULT 1/2 Actual Cor	22/11/2023	Works Completed
LTM2210 Honeybush Drive LTM Scheme DESIGN	10,000	4,000	0	0	5/06/2025	9/10/2025	C		MULT 1/2		Design Phase
LTM2213 Woodvale Primary School Crossing Improv.	110,000	4,241	4,690	28,806	2/04/2024	30/06/2024	C		Expected Completior	31/07/2024	Works Programed
LTM2214 Duncraig Primary School Crossing Improv.	110,000	5,169	5,700	19,052	2/04/2024	30/06/2024	C		Expected Completior	31/07/2024	Works Programed
Program Totals:	940,212	411,056	429,456	47,858							

SBS Blackspot Program

Project Code Project Description	Revised Budget Amount FY	Revised Budget Amount YTD	Project Actuals	PO Commitments as at 18 June 2024	Proposed Construction Date	Proposed Construction Completion Date	% Construction Complete	Project Status	s Comment	Completion Date	Project Stage
SBS2091 Marmion/Coral Intersection Upgrade	371,435	42,740	43,202	17,790			C)	FBS		Design Phase
SBS2092 Marmion/Forrest Intersection Upgrade	71,435	71,435	310,644	16,080			C)	FBS		Design Phase
SBS2093 Ocean Reef/Gwendoline Inter. Upgrade	893,090	77,786	78,018	0	1/04/2025	30/06/2025	C)	Multi-Year Project		Quotation Phase
SBS2094 Joondalup/Lakeside South Traffic Signals	30,000	30,000	27,823	0	3/04/2023	2/06/2023	100)	Actual Completion	9/06/2023	Works Completed
SBS2095 Hepburn/Amalfi Roundabout Improvement	629,364	8,851	12,958	2,518	1/01/2025	31/03/2025	C)	Multi-Year Project		Design Phase

ATTACHMENT

8.1.1

SBS Blackspot Program

Project Code Project Description	Revised Budget Amount FY	Revised Budget Amount YTD	Project Actuals	PO Commitments as at 18 June 2024	Proposed Construction Date	Proposed Construction Completion Date	% Construction Complete	Project Status	s Comment	Completion Date	Project Stage
SBS2096 Hepburn/Karuah Intersection Improvement	836,585	233,538	239,499	600,887	13/05/2024	30/06/2024	60)	MULT 2/2 Expected (31/07/2024	Works in Progress
SBS2097 Hepburn/Moolanda Roundabout Construction	50,000	39,276	30,221	10,344	7/04/2025	29/08/2025	()	FBS MULT 1/3		Design Phase
Program Totals:	2,881,909	503,626	742,365	647,618							

PFP Parking Facilities Program

Project Code	e Project Description	Revised Budget Amount FY	Revised Budget Amount YTD	Project Actuals	PO Commitments as at 18 June 2024	Proposed Construction Date	Proposed Construction Completion Date	% Construction Complete	Project Status Comm	ent	Completion Date	Project Stage
PFP2066	Pinnaroo Point Parking Improvements	411,994	411,994	411,994	0	31/07/2023	31/10/2023	100	MULT	3/3 Actual Cor	24/10/2023	Works Completed
PFP2082	Ocean Reef Park Parking Improvements	260,000	191,360	188,775	0	19/02/2024	19/04/2024	100	Actua	Completion	29/02/2024	Works Completed
PFP2084	Prince Regent Park Parking Improvements	6,659	6,659	6,659	0	21/11/2022	15/06/2023	100	LRCI-	P3 Actual Com	20/06/2023	Works Completed
PFP2090	Merrifield Place Parking Improvements	100,000	10,000	11,665	329,327	20/05/2024	20/09/2024	0	MULT	1/2		Works Programed
PFP2100	Parnell Avenue PAW Parking Installation	1,121	0	0	0	12/12/2022	15/03/2023	100	LRCI-	P3 Actual Com	2/05/2023	Works Completed
PFP2102	Tom Simpson Nth/Sth Carparks Improvement	50,000	16,777	28,509	0	20/05/2024	30/10/2024	0	MULT	1/2		Quotation Phase
	Program Totals:	829,774	636,790	647,602	329,327							

RDC Road Construction Program

Project Code Project Description	Revised Budget Amount FY	Revised Budget Amount YTD	Project Actuals	PO Commitments as at 18 June 2024	Proposed Construction Date	Proposed Construction Completion Date	% Construction Complete	Project Status	Comment	Completion Date	Project Stage
RDC2003 Bridge & Underpass Refurbishment Program	25,000	295	295	0	1/07/2023	30/06/2024	100		Actual Completion	29/04/2024	Works Completed
RDC2008 Major Road & Intersection Improvement Pr	50,000	21,089	20,411	0	1/07/2023	30/06/2024	100		Actual Completion	20/05/2024	Works Completed
RDC2025 Whitfords Ave/Gibson Ave Int. Upgrade	801,549	790,134	763,299	23,749	1/04/2023	29/12/2023	100		MRRG Actual Compl	21/12/2023	Works Completed
RDC2026 Whitfords Ave/Kingsley Dr Int. Upgrade	67,038	58,497	54,864	0	14/12/2022	29/12/2023	100		MRRG Actual Compl	19/12/2023	Works Completed
RDC2027 Joondalup Dr/Hodges Dr Int. Upgrade	305,568	46,043	102,753	179,861	15/07/2024	30/06/2025	0		MRRG MULT 2/3		Design Phase
RDC2029 Joondalup / Lakeside (N) Roundabout	71,000	50,277	11,068	18,747	5/08/2024	20/12/2024	0		MRRG MULT 1/2		Design Phase
RDC2030 Moolanda Boulevard Pedestrian Footbridge	256,275	177,936	244,969	0			0		Multi-Year Project		Design Phase
RDC2031 Hepburn Av-Lilburne/Walter Padbur DESIGN	100,000	85,208	67,078	16,326	21/10/2024	31/05/2025	0		Multi-Year Project		Design Phase
RDC2032 Eddystone Ave - Joondalup to Honeybush	61,343	56,463	37,904	13,738	5/06/2025	9/10/2025	0		MRRG MULT 1/3		Design Phase
Program Totals	: 1,737,773	1,285,942	1,302,641	252,420							

FPN New Pathways Program

Project Code Project Description	Revised Budget Amount FY	Revised Budget Amount YTD	Project Actuals	PO Commitments as at 18 June 2024		Proposed Construction Completion Date	% Construction Complete	Project Status	Comment	Completion Date	Project Stage
FPN2011 Minor Pathway Facilities	50,000	43,477	46,094	14,557	1/07/2023	30/06/2024	90				Works in Progress
FPN2240 Burns Beach to Mindarie DUP Revegetation	148,906	148,906	148,906	0	1/07/2019	30/06/2025	100		Actual Completion	9/02/2024	Works Completed
FPN2291 Dromana Place	65,321	65,321	65,475	0	11/01/2024	29/02/2024	100		Actual Completion	13/10/2023	Works Completed
FPN2294 Kenny Drive	53,000	45,572	45,572	0	18/12/2023	12/01/2024	100		Actual Completion	22/09/2023	Works Completed
FPN2296 Monkton Place	23,687	23,687	23,687	0	9/10/2023	27/10/2023	100		Actual Completion	1/09/2023	Works Completed
FPN2298 Eddystone Avenue Shared Path Upgrade	691,455	691,455	663,061	0	3/04/2023	30/04/2024	100		MULT 2/2 Actual Cor	15/04/2024	Works Completed

PAGE 5

8.1.1

PAGE 6

ATTACHMENT

8.1.1

FPN New Pathways Program

Project Code	e Project Description	Revised Budget Amount FY	Revised Budget Amount YTD	Project Actuals	PO Commitments as at 18 June 2024	Proposed Construction Date	Proposed Construction Completion Date	% Construction Complete	Project Status	Comment	Completion Date	Project Stage
FPN2299	Hillarys Cycle Network Expansion	1,507,961	1,156,904	1,200,004	18,255	15/09/2023	30/06/2025	33		MULT 2/3		Works in Progress
FPN2305	Liwara Place	80,000	26,381	2,959	33,920	15/04/2024	31/05/2024	0)	Expected Completior	30/06/2024	Works Programed
	Program Totals:	2,620,330	2,201,703	2,195,757	66,733							

FPR Path Replacement Program

Project Code Project Description	Revised Budget Amount FY	Revised Budget Amount YTD	Project Actuals	PO Commitments as at 18 June 2024	Construction Data	Proposed Construction Completion Date	% Construction Complete	Project Status	Comment	Completion Date	Project Stage
FPR2001 Pathway Replacement Program	30,000	22,479	14,649	0	1/07/2023	30/06/2024	100		Actual Completion	30/04/2024	Works Completed
FPR2268 Marmion Ave - Edinburgh to Burns Beach	363,595	346,632	346,632	0	1/09/2023	30/11/2023	100		Actual Completion	10/11/2023	Works Completed
FPR2269 Shenton Avenue - Delamere to Connolly	285,000	208,019	273,834	0	18/03/2024	26/04/2024	100		Actual Completion	15/05/2024	Works Completed
FPR2278 Marmion Ave - Burns Beach to Caledonia	185,000	185,000	183,937	0	26/02/2024	26/04/2024	100		Actual Completion	29/02/2024	Works Completed
FPR2279 Joondalup Drive - Collier to Cord	120,000	70,000	5,754	177,923	18/03/2024	31/05/2024	C		Expected Completior	31/07/2024	Works Programed
FPR2280 Lakeside Drive - Chancellor to Grassbird	122,000	74,316	103,532	1,604	25/03/2024	30/04/2024	100		Actual Completion	26/04/2024	Works Completed
FPR2283 Joondalup Drv - Treetop to Wedgewood	254,519	254,519	255,677	0	27/02/2023	31/08/2023	100		LRCI-P3 Actual Com	29/08/2023	Works Completed
FPR2310 Whitfords Ave - Barridale to Forest Hill	600,000	453,457	491,709	1	1/03/2024	31/05/2024	100		Actual Completion	6/05/2024	Works Completed
Program Totals:	1,960,114	1,614,422	1,675,723	179,528							

SWD Stormwater Drainage Program

Project Code Project Description	Revised Budget Amount FY	Revised Budget Amount YTD	Project Actuals	PO Commitments as at 18 June 2024	Proposed Construction Date	Proposed Construction Completion Date	% Construction Complete	Project Status	Comment	Completion Date	Project Stage
SWD2001 Stormwater Drainage Upgrades	60,000	60,000	95,751	39,689	1/08/2022	30/06/2024	86				Works in Progress
SWD2152 Mirror Pk West Sump Beautificati. DESIGN	2,000	0	0	0			0		MULT 1/3		Works Phased
SWD2211 Stormwater Renewal Program	25,000	0	0	0	1/07/2023	30/06/2024	100		Project Withdrawn	5/04/2024	Project Withdrawn
SWD2231 Sump Beautification - Minor Sites	50,000	30,000	17,958	0	1/07/2023	30/06/2024	50				Works in Progress
SWD2233 Noal Gannon Park Sump Beautification	107,500	22,206	3,488	86,480	1/05/2024	31/05/2024	0		MULT 2/2 Expected (16/08/2024	Works Programed
SWD2234 Brazier Park Sump Beautification	5,000	5,000	4,112	0	1/03/2024	19/12/2025	0		MULT 2/3		Design Phase
SWD2236 Florian Place Drainage Upgrade	80,000	80,000	80,006	0	1/11/2023	31/12/2023	100		Actual Completion	13/12/2023	Works Completed
SWD2237 Murray Drive Drainage Upgrade	45,000	43,345	43,345	0	1/11/2023	15/12/2023	100		Actual Completion	13/12/2023	Works Completed
SWD2238 Arbery Avenue Drainage Upgrade	354	354	354	0	1/07/2023	31/07/2023	100		Actual Completion	30/06/2023	Works Completed
SWD2241 Gleddon Park Sump Beautification DESIGN	5,000	2,388	1,538	0			0				Project deferred to Future Program
SWD2242 Savoir Court Stormwater Renewal	75,000	25,000	41	0	1/05/2024	31/05/2024	0		Expected Completion	30/06/2024	Works Programed
SWD2243 Davallia Road Drainage Upgrade	60,000	60,000	58,311	0	18/03/2024	15/04/2024	100		Actual Completion	28/03/2024	Works Completed
SWD2245 West Coast Dr - Embankment Erosion	200,000	170,000	159,457	0	1/03/2024	31/05/2024	80		Expected Completion	30/06/2024	Works in Progress
SWD2246 Contour Drive Catchment Upgrade	300,000	24,000	14,839	200,992	15/04/2024	30/04/2025	40		MULT 1/2		Works in Progress
Program Totals:	1,014,854	522,293	479,201	327,162							

PAGE 7

ATTACHMENT 8.1.1

STL Lighting Program

Project Code Project Description	Revised Budget Amount FY	Revised Budget Amount YTD	Project Actuals	PO Commitments as at 18 June 2024	Proposed Construction Date	Proposed Construction Completion Date	% Construction Complete	Project Status	Comment	Completion Date	Project Stage
STL2003 Joondalup City Centre Lighting	280,000	184,817	75,260	73,384	1/11/2017	30/06/2024	53		Multi-Year Project		Works in Progress
STL2005 Distributor and Local Road Lighting	55,229	51,547	27,105	3,820	1/06/2023	30/06/2024	100		Actual Completion	20/05/2024	Works Completed
STL2052 Lighting Infrastructure Renewal Program	101,000	94,000	109,973	11,775	1/08/2022	30/06/2024	83				Works in Progress
STL2112 Blue Mountain Drive Lighting Improvement	43,000	43,000	45,229	0	20/04/2022	29/12/2023	100		Actual Completion	15/12/2023	Works Completed
STL2114 Geneff Park Lighting Improvements	9,656	9,656	9,656	0	1/05/2023	31/07/2023	100		Actual Completion	13/07/2023	Works Completed
STL2121 Forrest Park Sports Lighting Upgrade	450,000	91,376	114,620	239,002	19/02/2024	30/06/2024	50				Works in Progress
STL2127 Elcar Park Pathway Lighting	19,000	19,000	21,091	375	1/03/2024	31/03/2024	100		Actual Completion	5/04/2024	Works Completed
STL2130 Albion Park PAW Lighting Improvements	22,000	1,862	12,544	500	3/05/2024	10/06/2024	100		Actual Completion	22/03/2024	Works Completed
STL2132 Wandina Park & PAWs Lighting Improvement	75,000	14,376	61,381	59,733	1/04/2024	28/06/2024	35				Works in Progress
STL2135 Scott Place PAWs Lighting	5,000	385	385	250	20/05/2025	14/06/2025	0		MULT 1/2		Works Phased
STL2140 Relighting Dampier Avenue, Mullaloo	5,000	3,607	915	2,500	6/05/2025	30/06/2025	0		MULT 1/2		Investigation Phase
STL2142 Relighting of Venturi Drive	5,000	3,915	1,300	3,250	6/05/2025	30/06/2025	0		MULT 1/2		Investigation Phase
STL2143 Kingsley Park Tennis Lighting Renewals	25,000	25,000	22,566	0	15/01/2024	29/01/2024	100		Actual Completion	8/12/2023	Works Completed
STL2144 Naturaliste Park Lighting Renewals	40,000	15,769	15,297	848	30/03/2024	14/05/2024	100		Actual Completion	21/03/2024	Works Completed
STL2145 MacNaughton Skate Park Lighting Renewals	40,000	21,752	3,885	31,952	15/03/2024	15/04/2024	100		Actual Completion	31/05/2024	Works Completed
STL2146 Bengello Park Lighting Renewals	15,000	15,000	808	10,886	2/02/2024	30/04/2024	100		Actual Completion	6/06/2024	Works Completed
STL2158 Iluka Open Space LED Upgrade	97,875	0	6,108	117,254	3/03/2024	30/06/2024	15				Works in Progress
STL2159 Sorrento Tennis Club Lighting Upgrade	114,667	0	29,693	166,996	3/03/2024	30/06/2024	15				Works in Progress
Program Totals:	1,402,427	595,062	557,817	722,525							

RPR Road Preservation & Rehabilitation Program

Project Code Project Description	Revised Budget Amount FY	Revised Budget Amount YTD	Project Actuals	PO Commitments as at 18 June 2024	Proposed Construction Date	Proposed Construction Completion Date	% Construction Complete	Project Status	Comment	Completion Date	Project Stage
RPR2004 Road Preservation/Rehabilitation Program	245,000	109,514	101,488	0	1/07/2022	30/06/2024	100		Actual Completion	1/05/2024	Works Completed
RPR2005 Parking Surfaces Renewal Program	200,000	53,380	60,719	99,376	1/07/2023	30/06/2024	75				Works in Progress
RPR3049 Hawkins Avenue	1,222	1,222	1,222	0	1/04/2023	30/06/2023	100		Actual Completion	29/06/2023	Works Completed
RPR3053 Seaflower Crescent	245,187	242,529	242,529	0	1/07/2023	30/09/2023	100		Actual Completion	22/08/2023	Works Completed
RPR3056 Lyell Grove	48,275	48,275	48,275	0	1/04/2023	30/06/2023	100		Actual Completion	30/06/2023	Works Completed
RPR3133 Parker Avenue	203,431	203,431	203,431	0	1/08/2023	31/10/2023	100		Actual Completion	1/09/2023	Works Completed
RPR3139 Gwendoline Drive	197,000	69	69	0	1/04/2025	30/06/2025	0		Multi-Year Project		Quotation Phase
RPR3156 Everard Close	33,447	33,447	33,447	0	1/04/2023	30/06/2023	100		Actual Completion	30/06/2023	Works Completed
RPR3253 Bainbridge Mews and Oriana PI Laneways	1,034	1,034	1,034	0	1/04/2023	30/06/2023	100		Actual Completion	18/05/2023	Works Completed
RPR3267 Morrell Court	82,500	82,500	59,345	0	1/01/2024	31/03/2024	100		Actual Completion	22/02/2024	Works Completed
RPR3271 Allenswood (SB) - Blackall to Merivale	240,760	240,760	247,883	0	1/10/2023	31/12/2023	100		RTR Actual Complet	i 24/11/2023	Works Completed
RPR3272 Allenswood (SB) - Merivale to Warwick	204,671	204,671	209,419	5,360	1/10/2023	31/12/2023	100		RTR Actual Complet	i 20/12/2023	Works Completed
RPR3278 Elias Court	110,000	110,000	101,253	0	1/01/2024	31/03/2024	100		Actual Completion	22/02/2024	Works Completed
RPR3279 Oleaster Way	154,000	154,000	174,515	0	1/01/2024	31/03/2024	100		Actual Completion	28/03/2024	Works Completed
RPR3281 Orbell Road	7,659	600	8,081	0	1/01/2023	31/03/2023	100		RTR Actual Complet	i 3/03/2023	Works Completed
RPR3283 Mawson Cr - David Cr to David Cr	1,157	1,157	1,157	0	1/04/2023	30/06/2023	100		Actual Completion	16/05/2023	Works Completed

PAGE 8

ATTACHMENT

8.1.1

RPR Road Preservation & Rehabilitation Program

Project Code Project Description	Revised Budget I Amount FY	Revised Budget Amount YTD	Project Actuals	PO Commitments as at 18 June 2024	Proposed Construction Date	Proposed Construction Completion Date	% Construction Complete	Project Status	Comment	Completion Date	Project Stage
RPR3284 Buchan Place	1,064	1,064	1,064	0	1/04/2023	30/06/2023	100		Actual Completion	17/05/2023	Works Completed
RPR3285 Mawson / Shackleton Roundabout	247,825	240,311	248,626	0	27/02/2023	30/06/2023	100		LRCI-P3 Actual Com	23/06/2023	Works Completed
RPR3292 Edith Close	369	369	369	0	1/04/2023	30/06/2023	100		Actual Completion	29/05/2023	Works Completed
RPR3293 Kylie Way	14,261	14,261	14,261	0	1/04/2023	30/06/2023	100		Actual Completion	21/06/2023	Works Completed
RPR3295 Hailwood Court	1,049	1,049	1,049	0	1/04/2023	30/06/2023	100		Actual Completion	29/06/2023	Works Completed
RPR3296 Whiley Road	3,242	1,532	1,532	0	1/04/2023	30/06/2023	100		Actual Completion	30/06/2023	Works Completed
RPR3298 Charsley Crescent	2,292	2,292	2,292	0	1/04/2023	30/06/2023	100		Actual Completion	28/06/2023	Works Completed
RPR3299 Mullaloo Dr - Marmion Av to Koorana Rd	2,731	2,731	3,062	0	1/01/2023	31/03/2023	100		RTR Actual Completi	13/02/2023	Works Complete
RPR3300 Gibson Av - Barclay Av to Warburton Av	2,804	2,804	2,804	0	1/01/2023	31/03/2023	100		RTR Actual Completi	29/01/2023	Works Complete
RPR3301 Seacrest Dr - Marmion Av to Reef Ct	3,068	0	2,920	0	1/01/2023	31/03/2023	100		RTR Actual Completi	15/04/2023	Works Complete
RPR3302 Hood Terrace	1,620	1,620	1,620	0	1/04/2023	30/06/2023	100		Actual Completion	27/06/2023	Works Complete
RPR3310 Camberwarra Dr / Eagle St Intersection	101,420	101,420	132,358	0	1/10/2023	31/12/2023	100		RTR Actual Completi	21/12/2023	Works Complete
RPR3311 Eddystone Av - Eagle St to Allambie Dr	210,000	210,000	261,615	5,067	1/10/2023	31/12/2023	100		RTR Actual Completi	15/12/2023	Works Complete
RPR3312 Corwin Lane	17,000	0	1,764	48,226	1/04/2024	30/06/2024	100		Actual Completion	28/05/2024	Works Complete
RPR3313 Pinmore Lane	31,050	0	0	67,908	1/04/2024	30/06/2024	0				Works Programe
RPR3314 Cooba Place	161,150	161,150	146,909	0	1/01/2024	31/03/2024	100		Actual Completion	6/03/2024	Works Complete
RPR3316 Bernedale Wy - Nicholli to Langholm	140,364	132,275	132,276	0	1/07/2023	30/09/2023	100		Actual Completion	24/08/2023	Works Complete
RPR3319 Dauntless Way	112,854	101,606	101,605	0	1/07/2023	30/09/2023	100		Actual Completion	25/08/2023	Works Complete
RPR3320 Glengarry (NB) - Arnisdale to Carbridge	82,602	71,571	77,814	0	1/07/2023	31/10/2023	100		RTR Actual Completi	2/10/2023	Works Complete
PR3321 Glengarry (NB) - Carbridge to Carlyle	73,000	58,102	58,102	0	1/07/2023	31/10/2023	100		Actual Completion	3/10/2023	Works Complete
RPR3322 Glengarry (NB) - Carlyle to Doveridge	93,623	89,514	92,755	0	1/07/2023	31/10/2023	100		RTR Actual Completi	4/10/2023	Works Complete
RPR3324 Blackall Dr - Hartley Ct to Filbert St	225,356	225,356	267,970	0	1/10/2023	31/12/2023	100		RTR Actual Completi	15/11/2023	Works Complete
RPR3328 Christmas / King Edward Intersection	27,500	276	276	55,173	1/04/2024	30/06/2024	0				Works Programe
RPR3329 Flotilla Road	149,480	0	0	168,104	1/04/2024	30/06/2024	0		Expected Completior	31/08/2024	Works Programe
RPR3330 David Cr - Mawson (N) to Mackay (N)	115,140	0	0	133,994	1/04/2024	30/06/2024	0		Expected Completior	31/08/2024	Works Programe
RPR3332 Burns Beach / Whitehaven Roundabout	99,000	99,000	117,667	18,931	1/01/2024	30/04/2024	100		Actual Completion	15/04/2024	Works Complete
RPR3335 Barnet Place	58,664	54,413	54,414	0	1/07/2023	30/09/2023	100		Actual Completion	8/09/2023	Works Complete
RPR3336 Charlton Court	2,004	2,004	2,004	0	1/04/2023	30/06/2023	100		Actual Completion	16/06/2023	Works Complete
RPR3337 Erith Close	38,761	30,921	30,921	0	1/07/2023	30/09/2023	100		Actual Completion	7/09/2023	Works Complete
RPR3338 Sheen Court	72,174	67,897	68,176	0	1/07/2023	30/09/2023	100		Actual Completion	7/09/2023	Works Complete
RPR3341 Chauncey Court	60,596	55,639	55,639	0	1/07/2023	30/09/2023	100		Actual Completion	8/09/2023	Works Complete
RPR3343 Bargate Way	159,119	158,239	158,239	0	1/07/2023	30/09/2023	100		Actual Completion	15/09/2023	Works Complete
RPR3345 Willesden Avenue	219,543	219,543	233,206	0	1/10/2023	31/12/2023	100		Actual Completion	14/11/2023	Works Complete
RPR3349 Mullaloo Dr - Koorana Rd to Centaur St	194,000	194,000	220,953	3,620	1/10/2023	31/12/2023	100		RTR Actual Completi	27/11/2023	Works Complete
RPR3350 Mullaloo Dr - Centaur St to Standford Rd	153,000	153,000	186,631	0	1/10/2023	31/12/2023	100		Actual Completion	5/12/2023	Works Complete
RPR3351 Mullaloo Drv - Dampier Ave to Balga Way	163,000	163,000	209,848	0	1/10/2023	31/12/2023	100		RTR Actual Completi	18/12/2023	Works Complete
RPR3354 Mead Cove	56,100	56,100	83,275	0	1/01/2024	31/03/2024	100		Actual Completion	26/02/2024	Works Complete
RPR3356 Jason Place	119,000	0		110,201	1/04/2024	30/06/2024	50				Works in Progres
RPR3358 Fraser Way	183,000	0		181,810	1/04/2024	30/06/2024	40				Works in Progres
RPR3360 Cape Court	60,500	60,500	74,550	0	1/01/2024	31/03/2024	100		Actual Completion	21/02/2024	Works Complete
	00,300	00,300	7-1,550	0	1/01/2024	51/05/2024	100		, lotdar Completion	21/02/2024	

RPR Road Preservation & Rehabilitation Program

Project Code Project Description	Revised Budget Amount FY	Revised Budget Amount YTD	Project Actuals	PO Commitments as at 18 June 2024	Proposed Construction Date	Proposed Construction Completion Date	% Construction Complete	Project Status	Comment	Completion Date	Project Stage
RPR3361 St Patricks Rd - Arbery Ave to Lane Two	68,200	68,200	69,912	57,395	1/01/2024	31/03/2024	100		Actual Completion	10/05/2024	Works Complete
RPR3363 Hovea Avenue	89,100	89,100	81,143	59,043	1/01/2024	30/04/2024	100		Actual Completion	31/05/2024	Works Complete
RPR3364 Templetonia Avenue	128,700	128,700	93,278	63,179	1/01/2024	31/03/2024	100		Actual Completion	30/05/2024	Works Complet
RPR3366 Clontarf St - Freeman to St Patricks	204,600	204,600	151,866	111,012	1/01/2024	30/04/2024	100		Actual Completion	24/05/2024	Works Complet
RPR3367 Catherine Close	84,700	84,700	93,322	0	1/01/2024	31/03/2024	100		Actual Completion	6/03/2024	Works Complet
RPR3368 Penny Lane	81,400	81,400	101,551	0	1/01/2024	31/03/2024	100		Actual Completion	21/03/2024	Works Comple
RPR3369 Leanne Close	83,050	83,050	84,860	0	1/01/2024	31/03/2024	100		Actual Completion	8/03/2024	Works Complet
RPR3370 Appletree Place	71,500	71,500	90,148	1,331	1/01/2024	31/03/2024	100		Actual Completion	22/03/2024	Works Comple
RPR3371 Tracy Turn	68,200	68,200	122,525	0	1/01/2024	31/03/2024	100		Actual Completion	26/02/2024	Works Complet
RPR3372 Castlegate Way	225,500	225,500	102,076	199,227	1/01/2024	30/04/2024	100		Actual Completion	31/05/2024	Works Comple
RPR3379 Mildura Road	70,170	63,357	63,357	0	1/07/2023	30/09/2023	100		Actual Completion	23/08/2023	Works Comple
RPR3382 Paragon/Santa Anna Intersection	20,000	0	0	46,367	1/04/2024	30/06/2024	0				Works Program
RPR3384 Banff Court	46,454	41,544	41,544	0	1/07/2023	30/09/2023	100		Actual Completion	24/08/2023	Works Comple
RPR3385 Bracadale Avenue	146,287	144,934	144,934	0	1/07/2023	31/10/2023	100		Actual Completion	4/10/2023	Works Comple
RPR3386 Culloden Road	109,483	106,023	106,022	0	1/07/2023	30/09/2023	100		Actual Completion	29/08/2023	Works Comple
RPR3387 Huntly Court	40,761	37,134	37,134	0	1/07/2023	30/09/2023	100		Actual Completion	25/08/2023	Works Comple
RPR3395 Hartley Court	92,031	87,890	87,890	0	1/10/2023	31/12/2023	100		Actual Completion	7/11/2023	Works Comple
RPR3396 Hepburn Ave (WB) - Karuah to Kingsley	209,012	209,012	347,732	0	1/10/2023	31/03/2024	100		MRRG Actual Comp	l 19/03/2024	Works Comple
RPR3398 Cormorant Court	94,600	0	662	81,031	1/04/2024	30/06/2024	100		Actual Completion	6/06/2024	Works Comple
RPR3399 Rudder Court	113,300	0	147	120,474	1/04/2024	30/06/2024	100		Actual Completion	28/05/2024	Works Comple
RPR3404 Gore Place	49,500	0	0	65,240	1/04/2024	30/06/2024	0				Works Program
RPR3405 Hicks Way	106,700	0	0	132,413	1/04/2024	30/06/2024	50				Works in Progr
RPR3406 Monkhouse Way	165,000	0	0	152,228	1/04/2024	30/06/2024	0		Expected Completio	r 31/08/2024	Works Program
RPR3407 Nash Street	50,600	0	331	71,332	1/04/2024	30/06/2024	0				Works Program
RPR3408 Sporing Way	178,200	0	17,718	209,587	1/04/2024	30/06/2024	0		Expected Completio	r 31/08/2024	Works Program
RPR3411 Whitfords Ave (WB) - SC RDB to Dampier	280,426	280,426	262,077	0	1/01/2024	31/03/2024	100		MRRG Actual Comp	l 19/03/2024	Works Comple
RPR3412 Grand Blvd (NB) - Kendrew to Collier	122,712	122,712	175,379	0	1/10/2023	31/12/2023	100		MRRG Actual Comp	I 4/12/2023	Works Comple
RPR3413 Joondalup Dr (SB) - Aston to Clarke	103,086	103,086	159,641	0	1/10/2023	31/12/2023	100		MRRG Actual Comp	I 5/12/2023	Works Comple
RPR3414 Joondalup Dr (SB) - Clarke to Grand Blvd	71,811	71,811	145,403	0	1/10/2023	31/12/2023	100		MRRG Actual Comp	I 7/12/2023	Works Comple
RPR3415 Joondalup Dr (SB) - Lakeside(N) to Moore	86,337	86,337	75,792	0	1/10/2023	31/12/2023	100		MRRG Actual Comp	I 7/12/2023	Works Comple
RPR3416 Lakeside Dr - Deakin to Chancellor	539,073	353,561	560,959	14,740	1/01/2024	30/04/2024	100		MRRG Actual Comp	l 6/04/2024	Works Comple
RPR3428 Blaxland Way	227,700	0	0	219,070	1/04/2024	30/06/2024	0		Expected Completio	r 31/08/2024	Works Program
RPR3431 Hacking Place	85,800	0	0	86,891	1/04/2024	30/06/2024	0				Works Program
RPR3433 Livingstone Way	156,200	0	103	159,264	1/04/2024	30/06/2024	10				Works in Progr
RPR3435 Nile Court	37,400	0	0	49,133	1/04/2024	30/06/2024	0				Works Program
RPR3436 Stanley Place	55,000	0	0	70,960	1/04/2024	30/06/2024	0				Works Program
Program Totals	s: 9,797,261	7,032,925	7,773,425	2,867,685							

Program Totals: 9,797,261 7,032,925 7,773,425 2,867,685

PAGE 9

ATTACHMENT

8.1.1

PAGE 10

ATTACHMENT

8.1.1

BCW Building Construction Works Program

Project Code Project Description	Revised Budget Amount FY	Revised Budget Amount YTD	Project Actuals	PO Commitments as at 18 June 2024	Proposed Construction Date	Proposed Construction Completion Date	% Construction Complete	Project Status	Comment	Completion Date	Project Stage
BCW2020 Building Component Renewal Program	245,000	196,123	151,816	54,499		30/06/2024	88				Works in Progress
BCW2025 Building Capital Upgrade Works	80,000	64,530	79,368	0	7/08/2023	30/06/2024	86				Works in Progress
BCW2028 Sir James McCusker Park Toilets (Design)	10,000	10,000	16,903	3,600		30/11/2024	0		MULT 1/2		Design Phase
BCW2450 Environmental Initiatives	100,000	88,167	99,120	1,500	1/10/2023	30/04/2024			Expected Completion	29/06/2024	Works in Progress
BCW2573 Short Life Services Renewal Program	150,000	134,308	155,582	0		30/06/2024	100		Actual Completion	30/04/2024	Works Completed
BCW2595 Christchurch Pk Chrooms Refurbishment	408,571	408,571	399,921	0	1/10/2023	30/04/2024	100		MULT 2/2 Actual Cor	29/04/2024	Works Completed
BCW2596 Prince Regent Park Facility Refurbishmen	40,000	28,412	11,136	29,400	2/09/2024	31/05/2025	0		MULT 1/2		Design Phase
BCW2620 Civic Centre Slab Waterproofing	950,000	662,954	380,746	983,505	1/02/2024	30/08/2024	65		MULT 2/3		Works in Progress
BCW2625 Ocean Reef Park Toilets and Changerooms	-800	-800	-800	0	1/07/2022	30/06/2023	100		MULT 2/2 Actual Cor	9/06/2023	Works Completed
BCW2634 Duffy House Restoration (Rd and Path)	120,000	60,000	90,214	36,557	1/07/2023	30/06/2024	100		MULT 3/3 Actual Cor	3/05/2024	Works Completed
BCW2640 Percy Doyle Football/Tee Ball	36,982	36,982	38,237	1,299,527	1/07/2024	30/04/2025	0		MULT 2/3		Works Programed
BCW2666 Craigie LC Geothermal Bore Replacement	54,216	54,216	54,216	0	1/10/2022	11/08/2023	100		Actual Completion	4/08/2023	Works Completed
BCW2667 Joondalup Reception Centre Refurbishment	-2,753	-2,753	-2,753	0	27/03/2023	30/05/2023	100		Actual Completion	31/05/2023	Works Completed
BCW2669 Greenwood Scout Hall Refurbishment	594,991	322,306	143,509	526,009	8/04/2024	31/10/2024	20		MULT 2/3		Works in Progress
BCW2670 Duncraig Early Learning Centre UAT	85,234	0	0	0	15/01/2024	30/04/2024	100		Project Withdrawn	26/03/2024	Project Withdrawn
BCW2674 Grove Child Care UAT DESIGN	5,000	0	0	0			0		MULT 1/2		Works Phased
BCW2676 Joondalup Admin Roof Balustrades	1,000,000	563,454	704,102	580,319	1/02/2024	30/08/2024	75		MULT 1/2		Works in Progress
BCW2678 Craige LC Alfresco Dining Refurbishment	313,824	313,824	293,367	190	1/11/2023	29/03/2024	100		Actual Completion	15/04/2024	Works Completed
BCW2680 Civic Centre Chiller	38,600	0	31,445	14,670	1/09/2024	31/10/2024	0		MULT 1/2		Tender Phase
BCW2681 Craige LC- Aquatic Changeroom Refurb	300,000	0	141,579	164,710	1/05/2024	30/06/2024	75				Works in Progress
Program Totals	4,528,866	2,940,294	2,787,709	3,694,487							

MPP Major Projects Program

Project Code Project Description	Revised Budget Amount FY	Revised Budget Amount YTD	Project Actuals	PO Commitments as at 18 June 2024	Proposed Construction Date	Proposed Construction Completion Date	% Construction Complete	Project Status Comment		Completion Date	Project Stage
MPP2006 Pinnaroo Point - Cafe/Kiosk/Restaurant	827,430	741,579	750,339	65,416	1/10/2022	31/12/2024	99	Multi-Yea	r Project		Works in Progress
MPP2050 Craigie Leisure Centre refurbishment	16,475	13,479	16,905	0	2/08/2021	31/05/2023	100	MULT 2/2	Actual Cor	18/05/2023	Works Completed
MPP2058 Chichester Park Clubroom Redevelopment	12,280	8,180	12,280	0	15/10/2020	31/05/2023	100	MULT 3/3	Actual Cor	30/04/2023	Works Completed
MPP2076 Sorrento SLSC Redevelopment	38,000	36,045	37,444	32,645	1/07/2024	23/09/2027	C	Multi-Yea	r Project		Design Phase
MPP2077 Burns Beach - Cafe/Kiosk/Restaurant	120,000	70,528	13,901	0	1/01/2025	31/03/2027	C	Multi-Yea	r Project		Investigation Phase
MPP2080 Burns Beach Coastal Node Redevelopment	50,000	30,329	2,756	0	1/01/2026	31/03/2027	C	Multi-Yea	r Project		Investigation Phase
MPP2081 Percy Doyle Outdoor Youth Facilities	37,757	37,757	275,784	2,230,183	30/06/2024	1/03/2025	C	Multi-Yea	r Project		Design Phase
MPP2083 City Centre Place Activation	449,000	296,086	78,496	5,478	1/07/2023	30/06/2024	C	Multi-Yea	r Project		Works Phased
Program Tota	als: 1,550,942	1,233,983	1,187,905	2,333,723	-						
Grand Tota	als: 37,883,207	25,244,839	24,689,717	13,618,717	-						

PAGE 11

ATTACHMENT 8.1.1

Project Status for Multi-Year Projects		Number of Projects	% of Projects
Multi Year Project Manageable issues		4	6%
Multi Year Proceeding according to plan- Green		61	94%
	Sum:	65	100%

Accelerated Projects	Number of Projects	Completed Projects	% of Projects Completed
Federal Covid19 Stimulus (LRCI Funded) Phase Three	5	5	100%
Totals	5	5	100%

Project Status Incl CFwds (excl Multi Year)	Number of Projects	% of Projects
	153	74%
	32	15%
	15	7%
	7	3%
	0	0%
Sum:	207	100%





A Global City: Bold | Creative | Prosperous

Project Code	PDP2355				
Project Name	Padbury N/E Cluster Pk Revitalise				
Project Description	Revitalisation of hard and soft infrastructure at Wentworth Park along with minor improvements at Fraser Park and Byrne Park.				
Project Manager	Manager Parks and Natural Environment	Project Sponsor	Director Infrastructure Services		
Month Ending	Мау	Multi Year Project	Carried Forward		
Overall Status Scheduling		Overall Status Budget			
Overall Project Comment	Completed				

Status - Colour Key	
Proceeding according to plan/phasing	
Manageable issues exist	
Serious issues – may need help	
Completed	
Carry forward to next financial year	

Budget / Expenditure Summary					
23/24 Revised Budget	375,886				
Total Project Budget	732,000				
Prior Year Actuals	356,115				
23/24 Actuals	320,041				
Commitments	-				
Remaining Project Balance	55,845				

Wentworth Park Revitalisation

Milestone	Planned Start	Planned Finish		% Complete	Task Status
	Date	Date	Finish Date		
Concept	1/09/2021	21/10/2021	29/07/2022	100%	
Engagement					
Detailed/Final Design					
-	21/10/2021	21/12/2021	29/07/2022	100%	
Procurement	1/07/2022	14/10/2022	29/07/2022	100%	
Construction	1/09/2022	30/11/2022	7/11/2022	100%	





Fraser/Byrne Parks Re	evitalisation				
Milestone	Planned Start Date	Planned Finish Date	Revised/Actual Finish Date	% Complete	Task Status
Concept	14/09/2021	14/10/2021	15/11/2021	100%	
Engagement					
Detailed/Final Design	14/10/2021	21/12/2021	24/04/2021	100%	
Procurement	14/01/2023	31/10/2023	30/06/2023	100%	
Construction	14/03/2023	31/12/2023	7/12/2023	100%	







Project Code	PDP2362						
Project Name	Warwick NORTH Cluster Pk Revital	Warwick NORTH Cluster Pk Revitalisation					
Project Description	Landscape improvements to Hillwoo	Landscape improvements to Hillwood Park North, Carr Park and Hillwood Park South					
Project Manager	Manager Parks and Natural Environment	Project Sponsor	Director Infrastructure Services				
Month Ending	Мау	Multi Year Project	Multi Year 2 of 2				
Overall Status Scheduling		Overall Status Budget					
Overall Project Comment	Hillwood North Park Western Power works now scheduled to be completed in 24/25						

Status - Colour Key	
Proceeding according to plan/phasing	
Manageable issues exist	
Serious issues – may need help	
Completed	
Carry forward to next financial year	

Budget / Expenditure Summary				
23/24 Revised Budget	750,000			
Total Project Budget	780,000			
Prior Year Actuals	29,945			
23/24 Actuals	444,158			
Commitments	253,914			
Remaining Project Balance	51,983			

Hillwood North Park

Project Milestones						
Milestone	Planned Start Date	Planned Finish Date	Revised/Actual Finish Date	% Complete	Task Status	
Concept	21/07/2022	7/08/2022	30/11/2022	100%		
Engagement						
Detailed/Final Design	8/08/2022	7/11/2022	30/03/2023	100%		
Procurement	1/09/2023	26/04/2024	31/05/2024	100%		
Construction	4/03/2024	31/05/2024	31/10/2024	90%		



Hillwood South Park								
Project Milestones								
Milestone	Planned Start	Planned Finish	Revised/Actual	% Complete	Task Status			
milestone	Date	Date	Finish Date	% Complete	Task Status			
Concept	7/09/2022	21/09/2022	30/11/2022	100%				
Engagement								
Detailed/Final Design	22/09/2022	14/12/2022	30/03/2023	100%				
Procurement	1/09/2023	26/04/2024	31/05/2024	100%				
Construction	4/03/2024	31/05/2024	30/04/2024	100%				
Carr Park								

Project Milestones							
Milestone	Planned Start	Planned Finish	Revised/Actual	% Complete	Task Status		
winestone	Date	Date	Finish Date	% Complete	Task Status		
Concept	14/10/2022	31/10/2022	30/11/2023	100%			
Engagement							
Detailed/Final Design	1/11/2022	7/12/2022	17/03/2023	100%			
Procurement	1/09/2023	26/04/2024	31/05/2024	100%			
Construction	4/03/2024	31/05/2024	29/04/2024	100%			

Key Capital Works Project Quarterly Status Report

Project Code

A Global City: Bold | Creative | Prosperous

FNM2103



Project Name	Coastal and Estuatine Mitigation Program					
Project Description		Renewal and upgrade of existing Coastal Protection Structures including MAAC Seawall,				
Project Manager	Manager Engineering Services Project Sponsor Director Infrastructure Services					
Month Ending	May Multi Year Multi Year Project					
Overall Status		Overall Status				
Scheduling		Budget				
Overall Project	On Track					
Comment						

Status - Colour Key	
Proceeding according to plan/phasing	
Manageable issues exist	
Serious issues – may need help	
Completed	
Carry forward to next financial year	

Budget / Expenditure Summary	
23/24 Revised Budget	131,000
Total Project Budget	1,281,041
Prior Year Actuals	-
23/24 Actuals	69,321
Commitments	2,807
Remaining Project Balance	1,208,913

MAAC Seawall

Project Milestones						
Milestone	Planned Start Date	Planned Finish Date	Revised/Actual Finish Date	% Complete	Task Status	
Concept	1/07/2023	30/06/2024		90%		
Engagement						
Detailed/Final Design	1/07/2024	31/03/2025		0%		
Procurement	1/04/2025	31/08/2025		0%		
Construction	1/09/2025	31/05/2026		0%		

Sorrento Seawall

Project Milestones						
Milestone	Planned Start Date	Planned Finish Date	Revised/Actual Finish Date	% Complete	Task Status	
Concept	1/07/2023	30/06/2024		90%		
Engagement						
Detailed/Final Design	1/07/2024	31/03/2025		0%		
Procurement	1/04/2025	31/08/2025		0%		
Construction	1/09/2025	31/05/2026		0%		

8.1.2

Key Capital Works Project Quarterly Status Report

A Global City: Bold | Creative | Prosperous

Sorrento Central Groyne



Sorrento Central Groy		Project Miles	topoo		
Milectory	Planned Start	Planned Finish	Revised/Actual	0/ Complete	Tool: Ctotus
Milestone	Date	Date	Finish Date	% Complete	Task Status
Concept	1/07/2023	30/06/2024		90%	
Engagement					
Detailed/Final Design	1/07/2024	31/03/2025		0%	
Procurement	1/04/2025	31/08/2025		0%	
Construction	1/09/2025	31/05/2026		0%	

Sorrento Southern Groyne

Project Milestones							
Milestone	Planned Start Date	Planned Finish Date	Revised/Actual Finish Date	% Complete	Task Status		
Concept	1/07/2023	30/06/2024		90%			
Engagement							
Detailed/Final Design	1/07/2024	31/03/2025		0%			
Procurement	1/04/2025	31/08/2025		0%			
Construction	1/09/2025	31/05/2026		0%			

Mullaloo Surf Club Seawall

Project Milestones					
Milestone	Planned Start Date	Planned Finish Date	Revised/Actual Finish Date	% Complete	Task Status
Concept	1/07/2023	30/06/2024		90%	
Engagement					
Detailed/Final Design	1/07/2024	31/03/2025		0%	
Procurement	1/04/2025	31/08/2025		0%	
Construction	1/09/2025	31/05/2026		0%	

Ke







Project Code	BCW2595			
Project Name	Christchurch Pk Chrooms Refurbish			
Project Description	Refurbishment of toilet/changeroom. Works include new storage area.			
Project Manager	Manager Asset Management Project Sponsor Director Infrastructure Services			
Month Ending	Mov	Multi Year Project	Multi Year 2 of 2	
Overall Status Scheduling		Overall Status Budget		
Overall Project Comment	Completed			

Status - Colour Key	
Proceeding according to plan/phasing	
Manageable issues exist	
Serious issues – may need help	
Completed	
Carry forward to next financial year	

Budget / Expenditure Summary		
23/24 Revised Budget	408,571	
Total Project Budget	430,000	
Prior Year Actuals	21,430	
23/24 Actuals	399,921	
Commitments	-	
Remaining Project Balance	8,649	

Project Milestones					
Milestone	Planned Start Date	Planned Finish Date	Revised/Actual Finish Date	% Complete	Task Status
Concept	1/07/2022	31/08/2022	31/08/2022	100%	
Engagement	1/10/2022	31/03/2023	31/12/2022	100%	
Detailed/Final Design	1/08/2022	30/04/2023	30/06/2023	100%	
Procurement	1/07/2023	30/09/2023	5/09/2023	100%	
Construction	1/10/2023	30/04/2024	29/04/2024	100%	





Project Code	BCW2596			
Project Name	Prince Regent Park Facility refurbishment			
Project Description		Refurbishment of toilet / changerooms and construction of external park universal access		
Project Manager	Manager Asset Management	Project Sponsor	Director Infrastructure Services	
Month Ending	Мау	Multi Year	Multi Year 1 of 2	
Overall Status		Overall Status		
Scheduling		Budget		
Overall Project	Detailed design extended to reconsider building location due to impact on Water			
Comment	Corporation sewer line.			

Status - Colour Key	
Proceeding according to plan/phasing	
Manageable issues exist	
Serious issues – may need help	
Completed	
Carry forward to next financial year	

Budget / Expenditure Summary		
23/24 Revised Budget	40,000	
Total Project Budget	790,000	
Prior Year Actuals	-	
23/24 Actuals	11,136	
Commitments	29,400	
Remaining Project Balance	749,464	

Project Milestones					
Milestone	Planned Start Date	Planned Finish Date	Revised/Actual Finish Date	% Complete	Task Status
Concept	1/03/2023	31/05/2023	31/05/2023	100%	
Engagement	1/06/2023	31/08/2023	31/08/2023	100%	
Detailed/Final Design	1/11/2023	26/04/2024	30/08/2024	30%	
Procurement	10/05/2024	31/08/2024	TBA	5%	
Construction	2/09/2024	31/05/2025	TBA	0%	





Project Code	BCW2620			
Project Name	Civic Centre Slab Waterproofing			
Project Description	Waterproofing of the suspended roof slabs Civic Centre and Library undercroft parking areas. Replacing drainage outlets, installing a membrane around the drainage, creating a recess in the slab and repairing deteriorated expansion joints.			
Project Manager	Manager Asset Management Project Sponsor Director Infrastructure Services			
Month Ending	May	Multi Year Project	Multi Year 2 of 3	
Overall Status		Overall Status		
Scheduling	Budget			
Overall Project	On Track - additional funding included in draft 24/25 Capital Works Budget for			
Comment	consideration			

Status - Colour Key	
Proceeding according to plan/phasing	
Manageable issues exist	
Serious issues – may need help	
Completed	
Carry forward to next financial year	

Budget / Expenditure Summary		
23/24 Revised Budget	950,000	
Total Project Budget	1,600,000	
Prior Year Actuals	271,427	
23/24 Actuals	380,746	
Commitments	983,505	
Remaining Project Balance	- 35,678	

Project Milestones					
Milestone	Planned Start Date	Planned Finish Date	Revised/Actual Finish Date	% Complete	Task Status
Concept	1/02/2023	31/03/2023	31/10/2022	100%	
Engagement	1/03/2023	30/04/2023	30/11/2022	100%	
Detailed/Final Design	1/04/2023	31/05/2023	31/05/2023	100%	
Procurement	1/08/2023	31/01/2024	13/12/2023	100%	
Construction	1/02/2024	30/08/2024		65%	



Project Code	BCW2625				
Project Name	Ocean Reef Park Toilets and Chang	Ocean Reef Park Toilets and Changerooms			
Project Description	Reconstruction of toilet / changerool	Reconstruction of toilet / changerooms.			
Project Manager	Manager Asset Management	Project Sponsor	Director Infrastructure Services		
Month Ending	Мау	Multi Year Project	Multi Year 2 of 2		
Overall Status Scheduling		Overall Status Budget			
Overall Project Comment	Completed		•		

Status - Colour Key	
Proceeding according to plan/phasing	
Manageable issues exist	
Serious issues – may need help	
Completed	
Carry forward to next financial year	

Budget / Expenditure Summary		
23/24 Revised Budget	-	800
Total Project Budget		970,000
Prior Year Actuals		946,670
23/24 Actuals	-	800
Commitments		-
Remaining Project Balance		24,129

Project Milestones					
Milestone	Planned Start Date	Planned Finish Date	Revised/Actual Finish Date	% Complete	Task Status
Concept	1/07/2021	31/08/2021	30/06/2022	100%	
Engagement	1/02/2022	30/04/2022	29/04/2022	100%	
Detailed/Final Design	1/09/2021	30/04/2022	29/04/2022	100%	
Procurement	1/07/2022	30/09/2022	27/09/2022	100%	
Construction	4/10/2022	30/06/2023	9/06/2023	100%	

City of Joondalup



Key Capital Works Project Quarterly Status Report

Project Code	BCW2640			
Project Name	Percy Doyle Football/Tee Ball -DESI	GN		
Project Description	Upgrade of changerooms for unisex usage and construction of external park universal access toilet and additional storage facilities. Works include renewal of heating, cooling, alarm system, flooring and walls rendering as required.			
Project Manager	Manager Asset Management Project Sponsor Director Infrastructure Services			
Month Ending	NA.	Multi Year Project	Multi Year 2 of 3	
Overall Status Scheduling		Overall Status Budget		
Overall Project Comment	On Track			

Status - Colour Key		

Budget / Expenditure Summary		
23/24 Revised Budget	36,982	
Total Project Budget	1,490,000	
Prior Year Actuals	3,018	
23/24 Actuals	38,237	
Commitments	1,299,242	
Remaining Project Balance	149,504	

Project Milestones					
Milestone	Planned Start Date	Planned Finish Date	Revised/Actual Finish Date	% Complete	Task Status
Concept	1/01/2024	31/03/2024	31/03/2022	100%	
Engagement	1/09/2022	28/10/2022	31/10/2022	100%	
Detailed/Final Design	1/04/2024	30/06/2024	12/02/2024	100%	
Procurement	3/04/2024	30/06/2024		80%	
Construction	1/07/2024	30/04/2025		0%	

8.1.2

к

Key Capital Works Project Quarterly Status Report





Project Code	BCW2669				
Project Name	Greenwood Scout Hall Refurbishme	Greenwood Scout Hall Refurbishment			
Project Description	Refurbishment works at Greenwood Scout Hall and minor works at Calecstacia Hall funded from State election commitments.				
Project Manager	Manager Asset Management	Project Sponsor	Director Infrastructure Services		
Month Ending	Мау	Multi Year Project	Multi Year 2 of 3		
Overall Status Scheduling		Overall Status Budget			
Overall Project Comment	On Track - additional funding included in draft 24/25 Capital Works Budget for consideration				

Status - Colour Key	
Proceeding according to plan/phasing	
Manageable issues exist	
Serious issues – may need help	
Completed	
Carry forward to next financial year	

Budget / Expenditure Summary		
23/24 Revised Budget	594,991	
Total Project Budget	675,000	
Prior Year Actuals	5,009	
23/24 Actuals	143,509	
Commitments	526,009	
Remaining Project Balance	473	

Project Milestones					
Milestone	Planned Start Date	Planned Finish Date	Revised/Actual Finish Date	% Complete	Task Status
Concept	1/10/2022	30/06/2023	30/06/2023	100%	
Engagement	1/01/2023	30/06/2023	30/06/2023	100%	
Detailed/Final Design	1/06/2023	30/11/2023	8/12/2023	100%	
Procurement	29/09/2023	29/02/2024	5/04/2024	100%	
Construction	8/04/2024	31/10/2024		20%	

Ke





Project Code	BCW2676			
Project Name	Joondalup Admin Roof Balustrades			
Project Description	Replacement of rooftop height safety balustrades and footing walls			
Project Manager	Manager Asset Management Project Sponsor Director Infrastructure Services			
Month Ending	May Multi Year Multi Year 1 of 2			
Overall Status Scheduling	Overall Status Budget			
Overall Project Comment	On Track - additional funding included in draft 24/25 Capital Works Budget for consideration			

Status - Colour Key			
Proceeding according to plan/phasing			
Manageable issues exist			
Serious issues – may need help			
Completed			
Carry forward to next financial year			

Budget / Expenditure Summary				
23/24 Revised Budget	1,000,000			
Total Project Budget	1,300,000			
Prior Year Actuals	-			
23/24 Actuals	704,102			
Commitments	581,419			
Remaining Project Balance	14,478			

Project Milestones						
Milestone	Planned Start Date	Planned Finish Date	Revised/Actual Finish Date	% Complete	Task Status	
Concept	1/07/2023	31/07/2023	31/07/2023	100%		
Engagement	1/12/2023	29/12/2023	25/08/2023	100%		
Detailed/Final Design	1/08/2023	31/08/2023	1/09/2023	100%		
Procurement	1/09/2023	30/11/2023	13/12/2023	100%		
Construction	1/02/2024	30/08/2024		75%		



A Global City: Bold | Creative | Prosperous

Project Code	FPN2299			
Project Name	Hillarys Cycle Network Expansion			
Project Description	Design upgrades for coastal shared path improvements, from Hillarys to Burns Beach.			
Project Manager	Manager Engineering Services Project Sponsor Director Infrastructure Services			
Month Ending	Мау	Multi Year Project	Multi Year Project	
Overall Status Scheduling		Overall Status Budget		
Overall Project Comment	Procurement & Construction – Push start and end dates back 12 months. This is due to an announcement of new threatened ecological communities by DCCEEW in late November 2023, requiring certain coastal areas to undertake additional flora assessments as part of the clearing permit application. The northern section includes such areas, and the additional survey/assessment works cannot be undertaken until Spring 2024 as per DCCEEW/DWER directions.			


Status - Colour Key				
Proceeding according to plan/phasing				
Manageable issues exist				
Serious issues – may need help				
Completed				
Carry forward to next financial year				

Budget / Expenditure Summary				
23/24 Revised Budget	1,507,961			
Total Project Budget	8,239,000			
Prior Year Actuals	134,530			
23/24 Actuals	1,200,004			
Commitments	18,255			
Remaining Project Balance	6,886,212			

Northern Section

Project Milestones						
Milestone	Planned Start Date	Planned Finish Date	Revised/Actual Finish Date	% Complete	Task Status	
Concept	1/07/2022	4/11/2022	30/11/2022	100%		
Engagement						
Detailed/Final Design	12/06/2023	12/04/2024	21/05/2024	100%		
Procurement	5/08/2024	20/12/2024	20/12/2025	0%		
Construction	28/01/2025	30/06/2025	30/06/2026	0%		







A Global City: Bold | Creative | Prosperous

Southern Section **Project Milestones** Planned Start Planned Finish **Revised/Actual** Milestone % Complete **Task Status** Finish Date Date Date Concept 1/07/2022 4/11/2022 30/11/2022 100% Engagement Detailed/Final Design 7/11/2022 16/06/2023 26/06/2023 100% Procurement 8/01/2024 26/04/2024 30/06/2024 50% Construction 31/05/2024 30/10/2024 0%

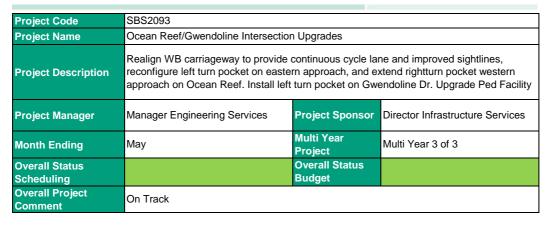
Hepburn SP Upgrade - Whitfords to Gibson

Project Milestones						
Milestone	Planned Start Date	Planned Finish Date	Revised/Actual Finish Date	% Complete	Task Status	
Concept	1/07/2022	23/12/2022	17/08/2022	100%		
Engagement						
Detailed/Final Design	9/01/2023	2/05/2023	2/06/2023	100%		
Procurement	4/08/2023	1/09/2023	22/09/2023	100%		
Construction	15/09/2023	29/03/2024	5/04/2024	100%		

Ke

Key Capital Works Project Quarterly Status Report





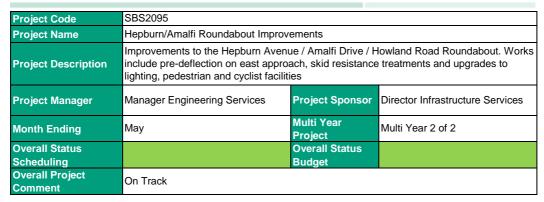
Status - Colour Key		
Proceeding according to plan/phasing		
Manageable issues exist		
Serious issues – may need help		
Completed		
Carry forward to next financial year		

Budget / Expenditure Summary			
23/24 Revised Budget	893,090		
Total Project Budget	922,600		
Prior Year Actuals	29,510		
23/24 Actuals	78,018		
Commitments	-		
Remaining Project Balance	815,073		

Project Milestones					
Milestone	Planned Start Date	Planned Finish Date	Revised/Actual Finish Date	% Complete	Task Status
Concept	1/02/2019	30/06/2019	30/06/2019	100%	
Engagement					
Detailed/Final Design	1/12/2021	31/12/2023	9/01/2024	100%	
Procurement	1/01/2024	31/12/2024		0%	
Construction	1/04/2025	30/06/2025		0%	



Key Capital Works Project Quarterly Status Report



Status - Colour Key		
Proceeding according to plan/phasing		
Manageable issues exist		
Serious issues – may need help		
Completed		
Carry forward to next financial year		

Budget / Expenditure Summary			
23/24 Revised Budget	629,364		
Total Project Budget	651,430		
Prior Year Actuals	22,066		
23/24 Actuals	12,958		
Commitments	2,518		
Remaining Project Balance	613,888		

Project Milestones					
Milestone	Planned Start Date	Planned Finish Date	Revised/Actual Finish Date	% Complete	Task Status
Concept	1/01/2021	31/07/2021	31/07/2021	100%	
Engagement					
Detailed/Final Design	3/04/2023	29/02/2024	30/06/2024	95%	
Procurement	24/01/2024	31/05/2024	30/07/2024	0%	
Construction	1/01/2025	31/03/2025		0%	





Project Code	SBS2096			
Project Name	Hepburn/Karuah intersection Upgrad	le		
Project Description	Improvements to the Hepburn Avenue / Karuah Way intersection. Works include left & right turn pockets, eastbound shoulder, kerbing realignments, school crossing relocation and upgrades to lighting, pedestrian and cyclist facilities			
Project Manager	Manager Engineering Services Project Sponsor Director Infrastructure Servic			
Month Ending	May Multi Year Project Multi Year 2 of 2		Multi Year 2 of 2	
Overall Status Scheduling	Overall Status Budget			
Overall Project Comment	Carried forward due to a delayed start date and constractor availability			

Status - Colour Key		

Budget / Expenditure Summary		
23/24 Revised Budget	836,585	
Total Project Budget	851,950	
Prior Year Actuals	15,365	
23/24 Actuals	239,499	
Commitments	701,187	
Remaining Project Balance	- 104,100	

Project Milestones					
Milestone	Planned Start Date	Planned Finish Date	Revised/Actual Finish Date	% Complete	Task Status
Concept	1/03/2021	30/06/2021	31/05/2021	100%	
Engagement					
Detailed/Final Design	2/05/2022	31/01/2024	31/01/2024	100%	
Procurement	27/11/2023	30/04/2024	8/03/2024	100%	
Construction	13/05/2024	30/06/2024	31/07/2024	60%	



Project Code	SBS2097		
Project Name	Hepburn Avenue/Moolanda Boulevard roundabout construction		
Project Description	Upgrade of Hepburn Avenue and Moolanda Boulevard intersection to a two-lane		
Project Manager	Manager Engineering Services Project Sponsor Director Infrastructure Services		
Month Ending	May Multi Year Multi Year 1 of 3		
Overall Status	Overall Status		
Scheduling	Budget		
Overall Project Comment	On Track		

Status - Colour Key		
Proceeding according to plan/phasing		
Manageable issues exist		
Serious issues – may need help		
Completed		
Carry forward to next financial year		

Budget / Expenditure Summary		
23/24 Revised Budget	50,000	
Total Project Budget	1,350,000	
Prior Year Actuals	-	
23/24 Actuals	30,221	
Commitments	10,344	
Remaining Project Balance	1,309,435	

Project Milestones					
Milestone	Planned Start Date	Planned Finish Date	Revised/Actual Finish Date	% Complete	Task Status
Concept	1/03/2022	30/06/2022	30/06/2022	100%	
Engagement					
Detailed/Final Design	28/08/2023	18/10/2024		50%	
Procurement	21/10/2024	7/03/2025		0%	
Construction	7/04/2025	29/08/2025		0%	



Key Capital Works Project Quarterly Status Report



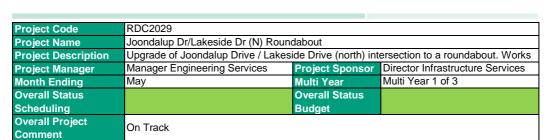
Project Code	RDC2027				
Project Name	Joondalup Dr/Hodges Dr Int. Upgra	de			
Project Description	Major upgrade to intersection including additional right turn lane from Hodges Dr to Joondalup Dr southbound, extension of turning pockets, upgrades to streetlight and pedestrian facilities, and improve Mitchell Fwy southbound access.				
Project Manager	Manager Engineering Services	Manager Engineering Services Project Sponsor Director Infrastructure Ser			
Month Ending	Мау	Multi Year Project		Multi Year 2 of 3	
Overall Status		Overall	Status		
Scheduling		Budget			
Overall Project Comment	On Track				
	Status - Colo	ur Key			
Proceeding according to	o plan/phasing				
Manageable issues exis	st				
Serious issues – may n	eed help				
Completed					
Carry forward to next fir	nancial year				
	Budget / Expenditu	0			

23/24 Revised Budget	305,568
Total Project Budget	4,584,000
Prior Year Actuals	156,683
23/24 Actuals	102,753
Commitments	179,861
Remaining Project Balance	4,144,704

Project Milestones					
Milestone	Planned Start Date	Planned Finish Date	Revised/Actual Finish Date	% Complete	Task Status
Concept	1/02/2020	31/05/2020	31/05/2020	100%	
Engagement					
Detailed/Final Design	10/01/2022	30/06/2024		85%	
Procurement	30/01/2024	30/09/2024		0%	
Construction	15/07/2024	30/06/2025		0%	



Key Capital Works Project Quarterly Status Report



Status - Colour Key		
Proceeding according to plan/phasing		
Manageable issues exist		
Serious issues – may need help		
Completed		
Carry forward to next financial year		

Budget / Expenditure Summary		
23/24 Revised Budget	71,000	
Total Project Budget	2,850,000	
Prior Year Actuals	-	
23/24 Actuals	11,068	
Commitments	18,747	
Remaining Project Balance	2,820,185	

Project Milestones					
Milestone	Planned Start Date	Planned Finish Date	Revised/Actual Finish Date	% Complete	Task Status
Concept	1/02/2021	31/05/2021	14/05/2021	100%	
Engagement					
Detailed/Final Design	2/05/2023	30/04/2024	30/06/2024	85%	
Procurement	1/04/2024	5/07/2024	31/07/2024	0%	
Construction	5/08/2024	20/12/2024		0%	





Project Code	RDC2030				
Project Name	Moolanda Boulevard Pedestrian Foo	otbridge			
Project Description	Renewal of the Pedestrian Footbridge over Moolanda Boulevard in Kingsley, including removal of the existing footbridge				
Project Manager	Manager Engineering Services Project Sponsor Director Infrastructure Service				
Month Ending	Мау	Multi Year Project	Multi Year Project		
Overall Status Scheduling		Overall Status Budget			
Overall Project Comment	On Track - construction funding included in draft 24/25 Capital Works Budget for consideration				

Status - Colour Key			
Proceeding according to plan/phasing			
Manageable issues exist			
Serious issues – may need help			
Completed			
Carry forward to next financial year			

Budget / Expenditure Summary		
23/24 Revised Budget	256,275	
Total Project Budget	300,000	
Prior Year Actuals	43,725	
23/24 Actuals	244,969	
Commitments	-	
Remaining Project Balance	11,306	

Project Milestones					
Milestone	Planned Start Date	Planned Finish Date	Revised/Actual Finish Date	% Complete	Task Status
Concept					
Engagement					
Detailed/Final Design	9/01/2023	30/06/2024	31/10/2024	85%	
Procurement	TBA	TBA		0%	
Construction	TBA	TBA		0%	



Project Code	RDC2031				
Project Name	Hepburn Av-Lilburne/Walter Padbury				
Project Description	Hepburn Avenue improvements between Lilburne Avenue and Walter Padbury Boulevard				
Project Manager	Manager Engineering Services Project Sponsor Director Infrastructure Services				
Month Ending	May Multi Year Multi Year Project				
Overall Status		Overall Status			
Scheduling	Budget				
Overall Project	On Track				
Comment	On Hack				

Status - Colour Key		
Proceeding according to plan/phasing		
Manageable issues exist		
Serious issues – may need help		
Completed		
Carry forward to next financial year		

Budget / Expenditure Summary		
23/24 Revised Budget	100,000	
Total Project Budget	5,000,000	
Prior Year Actuals	-	
23/24 Actuals	67,078	
Commitments	16,326	
Remaining Project Balance	4,916,596	

Project Milestones					
Milestone	Planned Start Date	Planned Finish Date	Revised/Actual Finish Date	% Complete	Task Status
Concept	29/05/2022	22/12/2022	31/12/2022	100%	
Engagement					
Detailed/Final Design	3/01/2024	31/07/2024		30%	
Procurement	31/07/2024	31/10/2024		0%	
Construction	21/10/2024	31/05/2025		0%	



Project Code	RDC2032				
Project Name	Eddystone Avenue - Joondalup Dr to Honeybush Dr				
Project Description	Upgrade of Eddystone Avenue from Joondalup Drive to Honeybush Drive. Works include				
Project Manager	Manager Engineering Services Project Sponsor Director Infrastructure Services				
Month Ending	May Multi Year Multi Year 1 of 3				
Overall Status	Overall Status				
Scheduling	Budget				
Overall Project	On Track				
Comment	OIT HACK				

Status - Colour Key		
Proceeding according to plan/phasing		
Manageable issues exist		
Serious issues – may need help		
Completed		
Carry forward to next financial year		

Budget / Expenditure Summary	
23/24 Revised Budget	61,343
Total Project Budget	2,038,650
Prior Year Actuals	-
23/24 Actuals	37,904
Commitments	13,738
Remaining Project Balance	1,987,008

Project Milestones					
Milestone	Planned Start Date	Planned Finish Date	Revised/Actual Finish Date	% Complete	Task Status
Concept	1/01/2022	31/05/2022	31/05/2022	100%	
Engagement					
Detailed/Final Design	28/08/2023	24/05/2024	30/11/2024	50%	
Procurement	11/12/2024	6/05/2025		0%	
Construction	5/06/2025	9/10/2025		0%	

Ke

Key Capital Works Project Quarterly Status Report



Project Code	MPP2076	MPP2076				
Project Name	Sorrento SLSC Redevelopment	Sorrento SLSC Redevelopment				
Project Description	Redevelopment of Sorrento Surf Live Saving Club.					
Project Manager	Manager Leisure and Cultural Services	Project Sponsor Unitector Corporate Services				
Month Ending	Мау	Multi Year Project	Multi Year Project			
Overall Status Scheduling		Overall Status Budget				
Overall Project Comment	On Track					

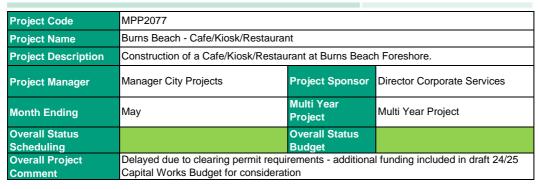
Status - Colour Key	
Proceeding according to plan/phasing	
Manageable issues exist	
Serious issues – may need help	
Completed	
Carry forward to next financial year	

Budget / Expenditure Summary		
23/24 Revised Budget	38,000	
Total Project Budget	14,000,000	
Prior Year Actuals	9,120	
23/24 Actuals	37,444	
Commitments	32,645	
Remaining Project Balance	13,920,791	

Project Milestones					
Milestone	Planned Start Date	Planned Finish Date	Revised/Actual Finish Date	% Complete	Task Status
Concept	1/08/2022	30/09/2022	25/11/2022	100%	
Engagement	1/10/2022	26/02/2024	1/03/2024	100%	
Detailed/Final Design	1/08/2023	29/09/2025		20%	
Procurement	1/02/2025	30/01/2026		0%	
Construction	1/07/2025	23/09/2027		0%	

🧼 к





Status - Colour Key			
Proceeding according to plan/phasing			
Manageable issues exist			
Serious issues – may need help			
Completed			
Carry forward to next financial year			

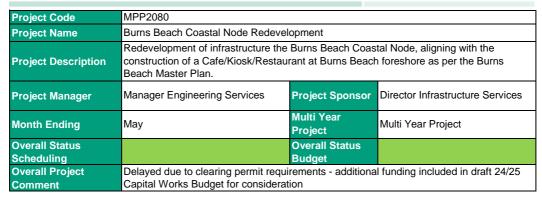
Budget / Expenditure Summary		
23/24 Revised Budget	120,000	
Total Project Budget	3,920,000	
Prior Year Actuals	391	
23/24 Actuals	13,901	
Commitments	-	
Remaining Project Balance	3,905,709	

Project Milestones					
Milestone	Planned Start Date	Planned Finish Date	Revised/Actual Finish Date	% Complete	Task Status
Concept	1/06/2020	4/09/2020	4/09/2020	100%	
Engagement	13/05/2021	21/07/2021	21/07/2021	100%	
Detailed/Final Design	2/09/2024	30/06/2025		0%	
Procurement	1/07/2025	31/12/2025		0%	
Construction	1/01/2026	31/03/2027		0%	



Key Capital Works Project Quarterly Status Report

A Global City: Bold | Creative | Prosperous



Status - Colour Key		
Proceeding according to plan/phasing		
Manageable issues exist		
Serious issues – may need help		
Completed		
Carry forward to next financial year		

Budget / Expenditure Summary		
23/24 Revised Budget	50,000	
Total Project Budget	3,907,000	
Prior Year Actuals	-	
23/24 Actuals	2,756	
Commitments	-	
Remaining Project Balance	3,904,244	

Burns Beach Coastal Node - Civil

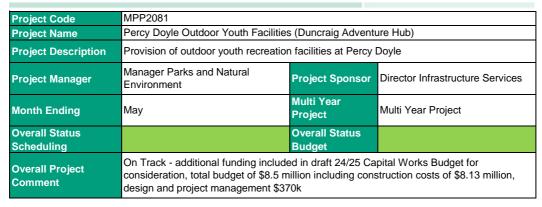
Project Milestones					
Milestone	Planned Start Date	Planned Finish Date	Revised/Actual Finish Date	% Complete	Task Status
Concept	1/06/2020	4/09/2020	4/09/2020	100%	
Engagement	13/05/2021	21/07/2021	21/07/2021	100%	
Detailed/Final Design	2/09/2024	30/06/2025		0%	
Procurement	1/07/2025	31/12/2025		0%	
Construction	1/01/2026	31/03/2027		0%	

Burns Beach Coastal Node Landscaping

Project Milestones					
Milestone	Planned Start Date	Planned Finish Date	Revised/Actual Finish Date	% Complete	Task Status
Concept	1/06/2020	4/09/2020	4/09/2020	100%	
Engagement	13/05/2021	21/07/2021	21/07/2021	100%	
Detailed/Final Design	2/09/2024	30/06/2025		0%	
Procurement	1/07/2025	31/12/2025		0%	
Construction	1/01/2026	31/03/2027		0%	

🤎 к

Key Capital Works Project Quarterly Status Report



Status - Colour Key		
Proceeding according to plan/phasing		
Manageable issues exist		
Serious issues – may need help		
Completed		
Carry forward to next financial year		

Budget / Expenditure Summary			
23/24 Revised Budget	37,757		
Total Project Budget	8,500,000		
Prior Year Actuals	-		
23/24 Actuals	275,784		
Commitments	2,230,183		
Remaining Project Balance	5,994,033		

Project Milestones					
Milestone	Planned Start Date	Planned Finish Date	Revised/Actual Finish Date	% Complete	Task Status
Concept	1/04/2023	30/06/2023	30/06/2023	100%	
Engagement					
Detailed/Final Design	30/06/2023	31/03/2024	14/05/2024	100%	
Procurement	29/02/2024	31/07/2024	27/08/2024	90%	
Construction	30/06/2024	1/03/2025		0%	