Attachment No. 1 Page No 1



additions - carport & shed for Mr. & Mrs. Nastevski 10 Aberdare Way WARWICK

:elevations / section:

Poly Carlocale
Gable

Esisting House
& Roof Cuthre

Poly Carlocale
Gable

Enisting House
& Roof Cuthre

Poly Indian Report Section

Enisting House

Enisting House

Report Section

Enisting House

Enisting House

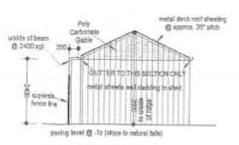
Enisting House

Report Section

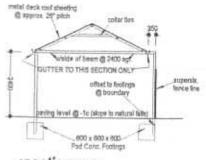
Enisting House

Enisting H

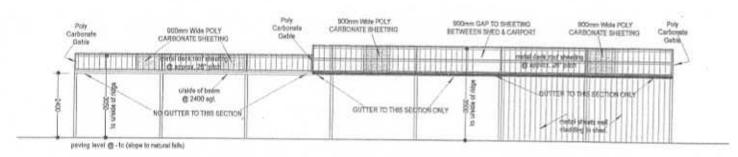
:elevation 1:



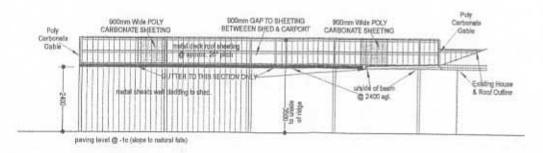
:elevation 2:



:section x-x:

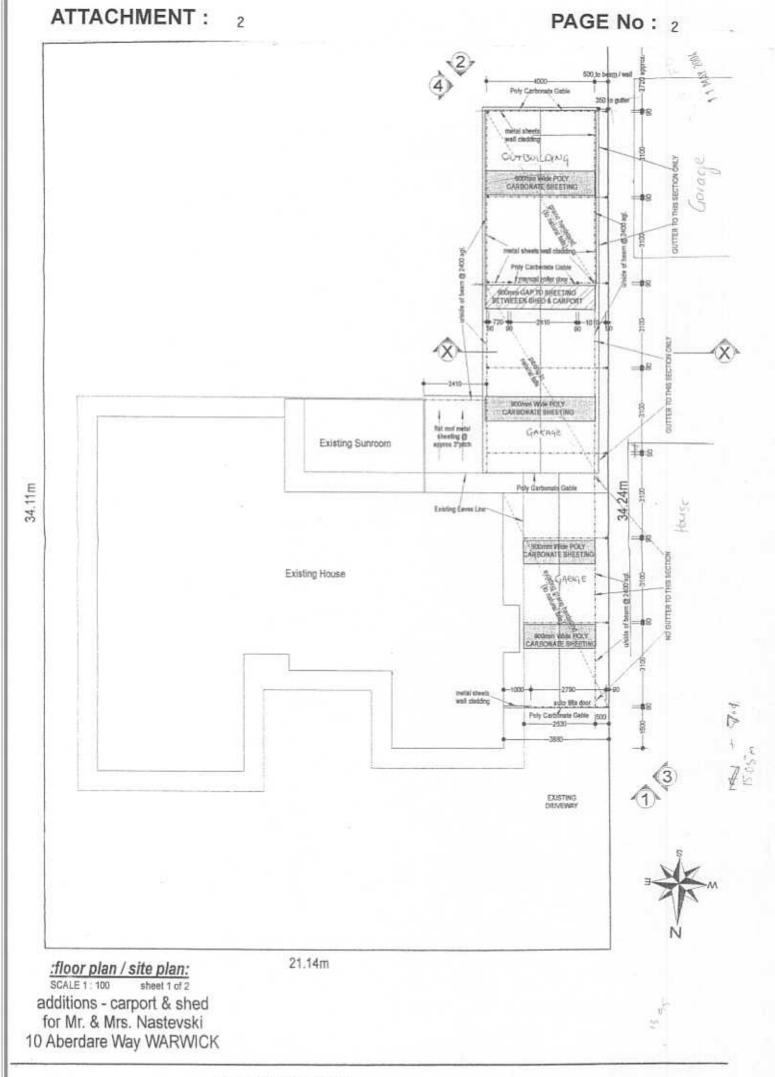


:elevation 3:



:elevation 4:

1 1 424 5001






View from front of property



View from adjoining property



View from adjoining property